



Annual Report and IFRS Financial Statements

for the year ended 31 December 2020



Table of contents

TA	BLE C	OF CONTENTS	1
VIS	SION,	MISSION STATEMENT	3
тн	E BAN	NK PROFILE	4
PR	ODUC	CTS AND SERVICES	5
FIN		AL HIGHLIGHTS	8
GE	NERA	L INFORMATION	13
СН	AIRM	AN'S STATEMENT	14
MA	NAGI	NG DIRECTOR'S STATEMENT	17
DIF	RECTO	DRS' REPORT	21
RE	PORT	OF SHARIA SUPERVISORY BOARD	23
RE	PORT	OF THE INDEPENDENT AUDITORS	24
ST	ATEM	ENT OF COMPREHENSIVE INCOME	26
ST	ATEM	ENT OF FINANCIAL POSITION	27
ST	ATEM	ENT OF CHANGES IN EQUITY	28
ST	ATEM	ENT OF CASH FLOWS	29
	1.	REPORTING ENTITY	30
	2.	BASIS OF PREPARATION	31
	3	ADOPTION OF NEW AND REVISED STANDARD	31
	4	SIGNIFICANT ACCOUNTING POLICIES	33
	5	FINANCIAL RISK MANAGEMENT	48
	(I)	CREDIT RISK	48
	(11)	LIQUIDITY RISK	57
	(III)	MARKET RISK	59
	(IV)	OPERATIONAL RISKS	60
	6	INCOME FROM ISLAMIC FINANCE	68
	7	RETURN TO CUSTOMERS	68
	8	FEE AND COMMISSION INCOME	68
	9	FEES AND COMMISSION EXPENSES	69
	10	NET TRADING INCOME	69
	11	OTHER OPERATING INCOME	69
	12	PERSONNEL EXPENSES	69
	13	ADMINISTRATION AND GENERAL EXPENSES	70
	14	INCOME TAX EXPENSE	71
	15	INCOME TAX ASSET/(LIABILITY)	71



16	DEFERRED TAX EXPENSE	71
17	EARNINGS PER SHARE	71
18	CASH AND CASH EQUIVALENTS	72
19	ISLAMIC FINANCING AND RELATED ASSETS	72
20	HELD-TO-MATURITY INVESTMENT SECURITIES	74
21	INVESTMENTS IN PROPERTIES	74
22	OTHER RECEIVABLES	74
23	TRADING ASSETS	75
24	PROPERTY, PLANT AND EQUIPMENT	75
25	INTANGIBLE ASSETS	76
26.	RIGHT OF USE ASSET	76
27.	LEASE OBLIGATION	77
28.	OTHER ASSETS	77
29	DEPOSITS FROM CUSTOMERS	78
30	OTHER LIABILITIES	78
31	ORDINARY SHARE CAPITAL	79
32	OFF BALANCE SHEET CONTINGENCIES AND COMMITMENTS	80
33	RELATED PARTIES	80
34.	GOING CONCERN	81
35.	SUBSEQUENT EVENTS	81
37.	COMPLIANCE TO BANKING REGULATORY REQUIREMENT	82
VALUE	ADDED STATEMENT	83
TOP 20 I	LIST OF SHAREHOLDERS	84



VISION STATEMENT

To be distinctive in all aspects of our business

MISSION STATEMENT

"To provide quality and accessible banking services based on Islamic financial principles with equitable reward to stakeholders, driven by highly motivated well-trained people and state-of-the-art technology".

PAY OFF

.... Working today for your tomorrow

CORE VALUES

The core values of the bank are shared belief that drives behavior in the company backed by the Islamic faith. Some of these values, which are aimed at realizing the banks vision, mission and goals are:

Honesty Tolerance Brotherhood (Treat each other as a sister/brother) Team work



THE BANK PROFILE

Agib Bank Limited (AGIB) was incorporated as a private limited liability company on the 11th November 1994 and granted a banking license by The Central Bank of the Gambia in September 1996. The bank became fully operational in January, 1997. It is worth mentioning here that the Financial Institution Act 1992 was amended to provide for the establishment of an Islamic Bank in The Gambia.

Agib Bank Limited is the first and only Islamic bank in the Gambia and it is legally allowed to own equity in other companies and also trade in commodities and Real Estate.

In September, 2008 AGIB consummated a strategic alliance with First Inland Bank (FINBANK) of Nigeria. In May 2014 FINBANK shares were sold to a Gambian businessman making him the majority shareholder. The Islamic Development Bank in Jeddah also hold significant shares. The currently has 137 employees and has 7 branches and 3 Agencies. The branches are strategically located in Banjul, New Jeshwang, Kairaba Avenue, Bakoteh, Tranquil, Brikama and Basse, while the agencies are located at Numuyel, Garawol and Farafenni. The Bank has 8 ATMS in our branches in Banjul, New Jeshwang, Brikama, Basse, Bakoteh, Basse and at 2 offsite locations at Qcell Head Office on Kairaba Avenue and Brusubi Roundabout.

Agib bank Limited operates on the Islamic Economic Principles of Risk/Reward also known as Profit and Loss Sharing.

Unqiue Charateristics:

- Only Islamic bank in a 90% Muslim dominated country
- Offers only Sharia Compliant products
- Only bank allowed to own and develop real estate
- Assist disadvantaged people in the Community
- Legally allowed to own equity in other companies.



PRODUCTS AND SERVICES

ACCOUNTS

SAVINGS ACCOUNT

AGIB Savings account has no limit of withdrawal and we ensure that your money is kept safe, secured and accessible. The minimum opening balance is D300

HAJJ SAVINGS ACCOUNT

This is strictly a savings for intending pilgrims and no withdrawal till the end. It is available to individuals, groups, and organizations.

CURRENT ACCOUNT

This account facilitates the Management and operations of all financial transactions for individuals, companies and organizations.

BENEFITS

- Use of Cheque book
- Access to facility
- Access to Salary Card & Salary Advance in the case of Individual Salary customers
- · For Sole proprietors and Corporate account customer,
- Access to facilities.

INVESTMENT ACCOUNT

This like the fixed deposit account is an account whereby a fixed sum of money is kept with the bank for a certain period of time ranging from 3 months to 12 months with a minimum deposit of D50,000 and Profits are shared in accordance with Islamic Sharia law as per the agreement signed between the two parties.

AGIB ORR ACCOUNT

This is a premium investment account that seeks to mobilize long tenured deposits for investment in productive ventures. Minimum deposit is 1 Million.

It is a Profit Sharing Investment based on the Mudarabah principle with the Bank as (Fund Manager) Mudarib, who would invest the funds.

BENEFITS

- Enjoy free facility of up to 10% of principal per quarter with no Mark Up
- 60% Share of distributable profits



CORPORATE BANKING

- Daily Cash collection
- Real Estate
- Investment Advisory Services
- Internet Banking

TRADE FINANCE

- Letters of Credit
- Bid Security, Performance Guarantees
- Advance payment Guarantees

TREASURY

- Foreign Currency Dealings
- Money Transfers Ria, Western Union, Moneygram, Diamano, Small world, Lumoxchange
- Sukuk Al Salaam and Portfolio Issuance

MODES OF FINANCING

We provide our high valued customers with the opportunity to choose from our Islamic Modes of Financing that would suit their needs such as,

Murabaha – This is a Contract of sale between the Bank and its client for the sale of goods at a Price Plus and agreed Profit Margin for the bank.

Mudaraba (Profit Sharing) - This is a contract in which one party offer the funds(investor) and the other (bank) manages the fund. The investor (Rabul Mal) is a dormant partner and the banks is the Manager (Mudarib). It is in the form of equity financing. In this contract, the investing partners cannot take part in the Management of the firm and profit sharing is determined and agreed at the start., but in the case of losses, the entire capital may never be recovered by the financing partner and the entrepreneur gets nothing for his labour.

Musharakah - A joint venture partnership agreement where both parties contribute financial assets for a share of profits according to the pre agreed ratio. Capita Contribution can be the form of cash or both parties have the right to manage the funds, but management is permissible by either party.

Ijarah/leasing - In this financing mode, the bank agrees to lease a customer an asset specified by the customer for an agreed period against specified installments of lease rental.

Salam – This mode of financing is used specifically to finance the agricultural sector. This is where the seller undertakes to supply specific goods to the bank at a future date in exchange of an advanced price paid by the bank to the customer.



Istisna – This is where the bank agrees to finance the manufacture or production of a product and the payment is made upon completion and delivery of the item in question. It is a mode of financing used to sell a non-existing asset which is to be manufactured or built according to the customer's specification and to be delivered on a specific future date at a determined Selling price.

Quad Hassan (Benevolent Loan) - Is a non-interest bearing loan intended to allow the borrower to use the loaned fund for a period of time with the understanding that the same amount of the loan fund would be repaid at the end of the period.

Sukuk Al Salam - This is a short-term Islamic security, which is the conventional equivalent of Treasury Bills. It is used to mop up/control excess liquidity in the system. It is a short term investment usually 3,6, and 12 months. It is a transaction whereby two parties agree to carry out the sale and purchase of an underlying asset at a future date, and prepaid price.

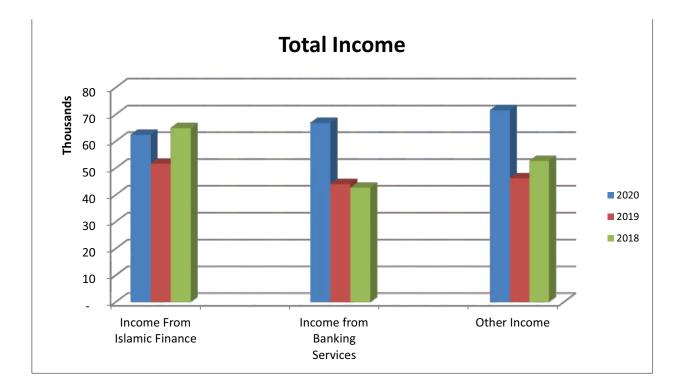


Financial Highlights

	2020 D'000	2019 D'000
Income Statement		D 000
Profit before tax	59,114	16,017
Profit after tax	42,856	15,236
Net income from Islamic finances	62,444	51,703
Operating expenses	(132,548)	(125,523)
Impairment	(9,264)	(448)
Balance sheet		
Total Assets	2,911,580	2,061,111
Islamic financing and related assets	1,159,410	820,863
Customer Deposits	2,482,733	1,609,467
Equity	337,383	301,215
Ratios		
Earnings Per Share (Butut)	1.69	0.60
Return on Asset (ROA)	1.48%	0.74%
Return on Equity (ROE)	17.53%	5.31%
Capital Adequacy	10.13%	12.41%
Cost to Income Ratio	65.97%	88.40%
Liquidity Ratio	124.10%	218.00%
Non Performing Loan Ratio	5.05%	5.10%

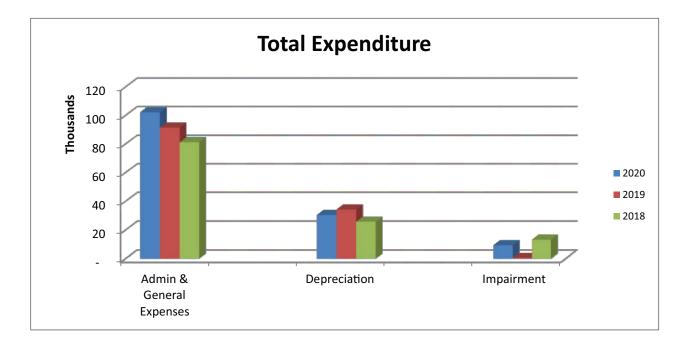


Operating Income (In thousa			
	2020	2019	2018
Income From Islamic Finance	62,444	51,703	64,866
Income from Banking Services	66,860	44,065	42,717
Other Income	71,622	46,220	52,673
Total	200,926	141,988	160,256



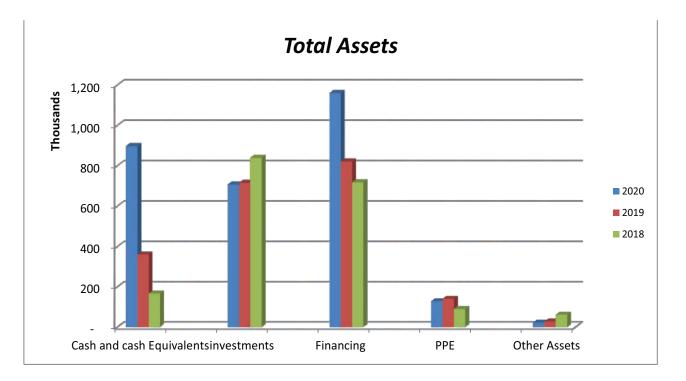


Expenditure			
	2020	2019	2018
Admin & General Expenses	102,232	91,459	81,139
Depreciation	30,316	34,064	25,572
Impairment	9,264	445	13,054
Total	141,812	125,968	119,765



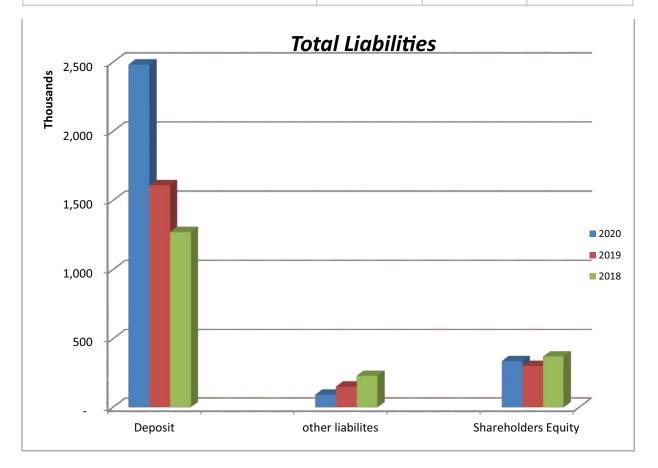


Structure of Assets			
	2020	2019	2018
Cash and cash Equivalents	897,150	359,414	165,617
investments	706,583	715,419	839,021
Financing	1,159,410	820,863	717,436
PPE	127,538	139,054	88,337
Other Assets	20,899	26,361	60,231
Total	2,911,580	2,061,111	1,870,642





2020 82,733 91,464	2019 1,609,467 150,429	2018 1,271,687 229,516
91,464	150 //29	229 516
-	130,423	229,310
37,383	301,215	369,439
11,580	2,061,111	1,870,642





General information

Directors	
Mr. Muhammed Jah	Chairman
Mr. Nuha Marenah	Managing Director - Retired in February 2021
Mr. Hatib Janneh	Member (Deceased)
Mr. Omar Serign Mbye	Member
IDB Representative (Rachid Fahd Sam)	Director
Mrs Isatou Jawara	New Managing Director Appointed in January 2021

Company secretary/ Legal Adviser	Hawa Sisay Sabally	
Sharia Advisory Committee	Alhagie Ousman Jah Alhagie Muhamed Sarr Essa Darboe Tijan Kah	Chairman Member Member Member
Secretary- Sharia Advisory	Alhagie Matarr Drammeh	
Auditors	PKF - The Gambia Noble House Bijilo P O Box 431, Banjul, The Gambia	
Bankers	Bank Islamique du Senegal – Dakar Ghana International Bank – London BMCE International – Madrib, Spain Aktif Bank - Turkey Central Bank of The Gambia	
Solicitor	Hawa Sisay-Sabally 60B Antouman Faal Street Banjul, The Gambia	
Registered office	Becca Plaza Ecowas Avenue Banjul, The Gambia	





Chairman's Statement

Assalamualaikum.

Distinguished Shareholders, Ladies and Gentlemen, On behalf of the Board of Directors, I am delighted to welcome you to the Annual General Meeting of your bank Agib Bank Ltd being held virtually due to circumstances beyond our control i.e. the Covid-19 pandemic. I have the honour of presenting the highlights of the bank's operating performance for the year ended December 31, 2020 as well as an overview of the major developments that impacted the international and domestic environments in which your bank operated in 2020.

GLOBAL ECONOMIC DEVELOPMENT

Global economic growth is forecast to pick up in 2021 amid uncertainties surrounding the Covid-19 pandemic. In the advanced economies, contraction in output in 2020 was revised to 4.9% from a 5.8%. The revision reflects the impact of expansionary policy measures adopted to moderate the effects of the pandemic as well as the envisaged availability and rollout of vaccines.

Economic performance of emerging markets and developing Economies, including sub-Saharan Africa are forecast to rebound to 6.3% and 3.2%, respectively in 2021 from a projected contraction of 2.4% and 2.6% in 2020.

THE DOMESTIC ECONOMY

The Gambian economy is projected with zero economic growth compared to an earlier estimated contraction of 1.8%, reflecting fiscal stimulus, relaxation of the restrictions and increase in agricultural production according to IMF data.

The Central Bank's Composite Index of Economic Activity (CIEA), which is a statistical measure of aggregate economic activity, revealed year-on-year contraction of economic activity by 4.6% in 2020. However, signs of recovery are beginning to show in quarter 4 of 2020 and the forecast horizon, due to eased restrictions and resumption of business activities in the last quarter of 2020.

BANKING SECTOR

The banking sector remains fundamentally sound, well capitalized, liquid and very profitable. The risk weighted capital adequacy ratio for the industry averaged 32.6% higher than the statutory requirement of 10%, increased by 1.2% points in December 2020. Total assets of the sector increased by 3.5% to D58.8 billion in December. Non-performing loans ratio increased to 6.8% compared to 4.6% a year ago. Liquidity ratio averaged 94.4% in December 2020 well above the statutory required of 30%. This is 2.8% higher than the 2019 ratio.



FINANCIAL PERFORMANCE OF AGIB BANK LTD

The Board and Management of the bank are pleased to inform you that your bank despite the challenges posed by the COVID-19 pandemic performed well in 2020 compared to 2019. Revenue grew by 36% to D191.7 million whilst profit before tax increased by 269% to D59.1 million from D16.0 million in 2019. Loans have also increased by 42%, year on year to D1.16 billion. Deposit grew by 55% to D2.5 billion whilst total assets grew by 42% to D2.9 billion. This is an indication of Customers confidence and trust in the bank as well as the dedication, commitment and high level of integrity of the staff.

HUMAN RESOURCES

Training and capacity building continued to be the priority. Every staff in the bank attended training of some sort either locally or externally during the year under review. We will continue to prioritize capacity building as well as consider human capital to be the most critical in every successful Institution.

TECHNOLOGY

Our customers are now enjoying banking in the comfort of their living rooms, thanks to our internet banking platform

We have developed in-house capacity for printing ATM cards. The bank is now able to print and deliver ATM cards within minutes of receipt of the request. This is an incredible turnaround time. The cards are produced at a minimum cost to customers.

We have established a Corporate Centre to exploit the synergies of co-location of operations and business teams based on the one-stop shop concept. We are taking banking to the doorsteps of the hitherto unbanked rural population in very distant parts of the country through our Agency banking program.

DIVIDEND

In order to ensure that the bank has sufficient capital buffer to withstand any unexpected losses, the Board of Directors has recommended not to pay dividend this year and plough back 75% of the distributable profit after transfer to Statutory reserve of 25%.

This will put the bank on a strong capital footing to meet all the regulatory requirements.



SIGNIFICANT EVENTS DURING THE YEAR 2020

The Covid -19 pandemic has brought the world to a standstill in 2020, Businesses were significantly affected whilst some staff have to work from home for some time. Some staff members contracted the virus and others have close family members who contracted it. The Central Bank of the Gambia, Ministry of Health and World Health Organization (WHO) guidelines were strictly adhered to. We would like to take this opportunity to thank the staff for their wonderful cooperation and support during this difficult time.

The Managing Director, Mr Nuha Marenah has also retired by the end of year 2020 and has been replaced by Mrs Isatou Jawara as the new CEO.

OUTLOOK FOR 2021

The road map for 2021 is

- Digitalization of the bank. A digitalization committee has been formed to implement the plan. The digitalization project is in line with Government's drive to achieve full financial inclusion and a cashless society as articulated in the National Development Plan.
- Take financial services to the door step of the rural population in partnership with our sister company Q-Money.
- To enhance staff capacity through training and job rotation.

CONCLUSION

On behalf of the Board of Directors and Management, I want to thank our esteemed customers for their trust and patronage, our shareholders for their support and confidence in the Board of Directors and our staff for their commitment towards actualizing and sustaining the ideals and the corporate objectives of your noble institution. I would also like to thank the Central Bank of the Gambia for their effective oversight and guidance. Finally, I would want to thank Mr Nuha Marenah for the wonderful service and guidance he has provided over the years and also welcome Mrs Isatou Jawara to the family. I pray that Almighty Allah S.A.W would continue to guide and direct your bank and every one of us.

Assalamalaikum wa barakatuhu





Managing Director's Statement

Assalamualaikum Warahmatullah Ta'ala Wabarakatuuh

Distinguished Shareholders, Board of Directors and esteemed customers, it is a privilege for me to brief you on the activities of your bank for the period 1st January 2020 to 31st December 2020

GLOBAL ECONOMIC DEVELOPMENTS

In the advanced economies, contraction in output in 2020 was revised to 4.9% from a 5.8%. The revision reflects the impact of expansionary policy measures adopted to moderate the effects of the pandemic as well as the envisaged availability and rollout of vaccines.

Economic performance of emerging markets and developing Economies, including sub-Saharan Africa are forecast to rebound to 6.3% and 3.2%, respectively in 2021 from a projected contraction of 2.4 % and 2.6% in 2020.

Global economic growth is forecast to pick up in 2021 amid uncertainties surrounding the COVID-19 pandemic.

THE DOMESTIC ECONOMY

The Gambian economy is projected with zero economic growth compared to an earlier estimated contraction of 1.8%, reflecting fiscal stimulus, relaxation of the restrictions and increase in agricultural production according to IMF data.

The Central Bank's Composite Index of Economic Activity (CIEA), which is a statistical measure of aggregate economic activity, revealed year-on-year contraction of economic activity by 4.6 % in 2020. However, signs of recovery are beginning to show in quarter 4 of 2020 and the forecast horizon, due to eased restrictions and resumption of business activities in the last quarter of 2020.

EXTERNAL SECTOR DEVELOPMENT

The preliminary balance of payments estimates for end December, 2020 revealed a worsened external sector position for the country. The current account balance deteriorated to a deficit of US\$119.34 million (6.75 % of GDP) in December 2020 from a deficit of US\$36.60 million (2.07 % of GDP) in December 2019, due to weakened goods and service account balances.



The deficit in the goods account is estimated to have widened to US\$512.71 million (29.00 % of GDP) in December 2020 from a deficit of US\$379.01 million (21.27% of GDP) in the corresponding period in 2019. The continued deterioration of the deficit in the goods account mirrors import expenses for Covid-19 related medical materials and decline in exports.

The services account balance deteriorated to a deficit of US\$4.78 million or by 104.76% during the review period, from a surplus of US\$100.33 million a year ago. The deterioration can be attributed to a decrease in personal travels associated with the collapse in the tourism sector due to the pandemic.

DOMESTIC MARKET DEVELOPMENTS

Volume of transactions in the foreign exchange market declined to US\$2.17 billion as at end December 2020 compared to US\$2.20 billion in the corresponding period of 2019. Both purchases and sales indicating supply and demand of foreign currency, declined in the year to end December 2020. Purchases fell by 2.2 % to US\$1.07 billion while sales dropped marginally by 0.05 % to US\$1.01 billion.

The exchange rate came under pressure during the year due to supply constraints associated with the COVID-19 Pandemic and the slowdown of remittances in the last quarter of 2020, resulting to a weakened Dalasi against the three major international currencies. Year-on-year the Dalasi depreciated against the Euro, Pound Sterling and US Dollar by 7.3 %, 1.5 % and 1.1 %, respectively.

BANKING SECTOR

The banking sector remains fundamentally sound, well capitalized, liquid and very profitable. The risk weighted capital adequacy ratio for the industry averaged 32.6% higher than the statutory requirement of 10%, increased by 1.2% points in December 2020. Total assets of the sector increased by 3.5% to D58.8billion in December. Total loans contracted marginally by 3% to D335.73. However, the non-performing loans ratio increased to 6.8% compared to 4.6% a year ago.

All the banks are adequately capitalized with liquidity ratio of the industry at 94.4% in December 2020, 2.8% higher than the 2019 ratio and well above the 30% statutory requirement.

FINANCIAL PERFORMANCE OF AGIB BANK LTD

The bank was able to deliver an improved year-end financial performance despite the fact the bank operated under extremely difficult environment in 2020. Revenue grew by 36% to D191.7 million whilst profit before tax increased by 269% to D59.1 million from D16.0 million in 2019. Total operating expenses has increased by 6% from D126 million to D133 million in December 2020. Despite the increase, cost to income ratio has decreased by 26% from 88.40% to 65.97% because revenue growth outstripped the rate of increase in costs. Management will continue to push for increased revenue while managing recurring expenses.

Loans have also increased by 42% to D1.16 billion. Deposit also grew by 55% to D2.5 billion whilst total assets grew by 42% to D2.9 billion. Earnings per share increased to D1.69 per share from D0.60 form the previous year. Return on assets increased to 1.48% from 0.74% in 2019 and return on equity also grew to 17.53% from 5.31%.



The laudable performance detailed above was made possible your management and staff supported by robust Technology.

HUMAN RESOURCES

Training and capacity building continued to be the priority. Every staff in the bank attended training of some sort either locally or externally during the year under review.

Compliance with regulatory guidance and international best practice is mandatory and as such, training in Anti-Money Laundering and Terrorist Financing is continuous as part of the Know Your Customer (KYC) process. All front office staff undergo training at least semi-annually.

We will continue to prioritize capacity building as well as consider human capital to be the most critical in every successful Institution.

TECHNOLOGY

Our customers are now enjoying banking in the comfort of their living rooms, thanks to our internet banking platform.

We have developed in-house capacity for printing ATM cards. The bank is now able to print and deliver ATM cards within minutes of receipt of the request. This is an incredible turnaround time.

Customers continue to enjoy SMS & Email alerts whereby alerts are received whenever a transaction is done on their accounts.

CORPORATE SOCIAL RESPONSIBILITY

Giving back to communities is a core objective for the bank and we will continue to support key sectors like Education, Security and Health Sectors. In the fight to reduce the spread off Covid-19, the bank pledged D0.2 million to the Gambia Chamber of Commerce through the Bankers Association to support private sector business and to minimize the potential impact of the Covid-19 pandemic on businesses.

OUTLOOK FOR 2021

Headline inflation is forecast to be above the medium term target for the forecast period. Year-on-year, consumer price inflation rose to 7.3% in April 2021 from 5.6% in the corresponding period a year ago. The increase in headline inflation is mainly driven by food prices due to increased domestic demand and global prices associated with supply chain constraints.

Month on month, headline inflation decelerated marginally by 0.1% point.

- The demand for loans is likely to increase due to decline in borrowing policy rate. Agib Bank Ltd
- will endeavor to increase deposit levels to take advantages of the lending opportunities.



- The bank will continue to increase its footprint locally and intends to open a branch during the year.
- We will also leverage on our sister company, QTV to increase the level of awareness about Islamic Finance.

CONCLUSION

May I take this opportunity to inform you that I have retired from the services of the bank effective February 2021 and has been replaced by Mrs Isatou Jawara as the new CEO. My sincere thanks to the shareholders, Board of Directors, our esteemed customers and staff for your invaluable support throughout the year.

Assalamalaikum wa barakatuhu



Directors' report

The Directors present their report and audited financial statements of Agib Bank Limited for the year ended 31 December 2020.

Statement of directors' responsibilities

The Companies Act 2013 requires the directors to prepare the financial statements for each financial year which give a true and fair view of the state of affairs of the company and of its profit or loss for that period. In preparing the financial statements, the directors are required to:

- select suitable accounting policies and then apply them consistently;
- make judgments and estimates that are reasonable and prudent;
- state whether applicable accounting standards have been followed, subject to any material departures disclosed and explained in the financial statements;
- prepare the financial statements on the going concern basis unless it is inappropriate to presume that the company will continue in business.

The directors are responsible for keeping proper accounting records which disclose with reasonable accuracy at any time the financial position of the company and to enable them to ensure that the financial statements comply with the Banking Act 2009 and the Companies Act 2013. They are responsible for safeguarding the assets of the company and hence for taking reasonable steps for the prevention and detection of fraud and other irregularities.

Principal business activity

The company provides banking services in all its departments and branches in accordance with Islamic (Sharia) banking principles, regulations of the Central Bank of The Gambia and the Banking Act 2009, with a view to making profit for its shareholders and depositors and to contribute to the socioeconomic development of The Gambia. Apart from accepting deposits from customers and providing services traditionally rendered by conventional banks, the bank also grants financing facilities for short, medium and long term economically and financial viable undertakings.

Results and dividends

The results of the company are as detailed in the accompanying financial statements. The directors are proposing to pay dividend of D0.50 bututs per share.

Property, plant and equipment

The property, plant and equipment of the company are as detailed in note 23 of the financial statements. There has not been any permanent diminution in the value of the property, plant and equipment and as a result a provision has not been deemed necessary.



Donations

During the year ended 31 December 2020 the Bank made charitable donations of D439,700 (2019: Nil).

Directors and directors' interest

The following directors who held office during the year had beneficial financial interest in the shares of the company as detailed below. There have been no changes between the year end and the date of this report.

		Numbe	er of Shares held
	%	As at	As at
	holding	31- Dec- 2020	31- Dec -2019
Mr. Muhammed Jah	80.74	20,500,958	20,500,958
		20,500,958	20,500,958

Auditors

The auditors, PKF, having indicated their willingness, will continue in office in accordance with Section 342 (2) of the Companies Act 2013.

By order of the Board

Company Secretary

...2021 Date:...



Report of Sharia Supervisory Board

In the name of Allah, The Beneficent, The Merciful.

To the Shareholders of Agib Bank Ltd

Assalamu Alaikum Wa Rahmatu Allah Wa Barakatuh

In accordance with the terms of our engagement, we submit the following report:

We have reviewed the principles and the contracts relating to the transactions and applications introduced by Agib Bank Ltd for the year ended 31 December 2020. We have also conducted our review to form an opinion as to whether Agib Bank Ltd has complied with Sharia Rules and Principles and also with the Specific Fatwas, rulings and guidelines issued by us.

Agib Bank's Management is responsible for ensuring that the Bank conducts its business in accordance with Islamic (Sharia) banking principles. It is our responsibility to form an independent opinion, based on our review of the operations of the Bank and to report to you.

We conducted our review, which included examining, on a test basis of each type of transaction, the relevant documentation and procedures adopted by the Bank.

We planned and performed our review so as to obtain all the information and explanations, which we considered necessary in order to provide us with sufficient evidence to give reasonable assurance that Agib Bank Ltd has not violated Islamic Sharia Rules and Principles.

In our Opinion:

- (a) The contracts, transactions and dealings entered into by Agib Bank Ltd during the year ended 31 December 2020 that we have reviewed are in compliance with the Islamic Sharia Rules and Principles and;
- (b) The allocation of profit and charging of losses relating to investment accounts conform to the basis that have been approved by us in accordance with Islamic Sharia Rules and Principles.

We beg Allah the Almighty to grant us all the success and straight-forwardness.

Wassalam Alaikum Wa Rahmatu Allah Wa Barakatuh

Signed By:

Alhagie Ousman Jah Chairman

Alhagie Muhamed Sarr Member

......

8th June



Report of the Independent auditors

Independent Auditor's Report to the Members of Agib Bank Limited

Opinion

We have audited the financial statements of Agib Bank Limited which comprise the statement of financial position as at 31st December 2020, Income Statement, the statement of comprehensive income, statement of changes in equity and statement of cash flows for the year then ended, and notes to the financial statements, including a summary of significant accounting policies.

In our opinion, the accompanying financial statements give a true and fair view of the financial position of the Company as at 31st December 2020, and of its financial performance and its cash flows for the year then ended in accordance with International Financial Reporting Standards (IFRSs) and have been properly prepared in accordance with the Companies Act 2013 and the Banking Act 2009.

Basis for Opinion

We conducted our audit in accordance with International Standards on Auditing (ISAs). Our responsibilities under those standards are further described in the Auditor's Responsibilities for the Audit of the Financial Statements section of our report. We are independent of the Company in accordance with the International Ethics Standards Board for Accountants' Code of Ethics for Professional Accountants (IESBA Code) together with the ethical requirements that are relevant to our audit of the financial statements in The Gambia and we have fulfilled our other ethical responsibilities in accordance with these requirements and the IESBA Code. We believe that the audit evidence we have obtained is sufficient and appropriate to provide a basis for our opinion.

Other Information

The Directors are responsible for the other information. The other information comprises the General Information, Directors report, Corporate Governance Report, Statement of Directors responsibilities as required by the Companies Act of 2013 and Banking Act 2009. The other information does not include the financial statements and our auditor's report thereon.

Our opinion on the financial statements does not cover the other information and we do not express any form of assurance conclusion thereon.

In connection with our audit of the financial statements, our responsibility is to read the other information and, in doing so, consider whether the other information is materially inconsistent with the financial statements or our knowledge obtained in the audit, or otherwise appears to be materially misstated. If, based on the work we have performed we concluded that there is a material misstatement of this other information, we are required to report that fact. We have nothing to report.

Responsibilities of the Directors for the Financial Statements

The Directors are responsible for the preparation and fair presentation of the financial statements in accordance with IFRSs, and for such internal control as the Directors determines is necessary to enable the preparation of financial statements that are free from material misstatement, whether due to fraud or error.

In preparing the financial statements, the Directors are responsible for assessing the Company's ability to continue as a going concern, disclosing, as applicable, matters related to going concern and using the going concern basis of accounting unless management either intends to liquidate the Company or to cease operations, or has no realistic alternative but to do so.

The Directors are responsible for overseeing the Company's financial reporting process.



Accountants & business advisers

Auditor's Responsibilities for the Audit of the Financial Statements

Our objectives are to obtain reasonable assurance about whether the financial statements as a whole are free from material misstatement, whether due to fraud or error, and to issue an auditor's report that includes our opinion. Reasonable assurance is a high level of assurance, but is not a guarantee that an audit conducted in accordance with ISA will always detect a material misstatement when it exists. Misstatements can arise from fraud or error and are considered material if, individually or in aggregate, they could reasonably be expected to influence the economic decisions of users taken on the basis of these financial statements. As part of an audit in accordance with ISAs, we exercise professional judgment and maintain professional scepticism throughout the audit. We also:

- Identify and assess the risks of material misstatement of the financial statements, whether due to fraud or error, design and perform audit procedures responsive to those risks, and obtain audit evidence that is sufficient and appropriate to provide a basis for our opinion. The risk of not detecting a material misstatement resulting from fraud is higher than for one resulting from error, as fraud may involve collusion, forgery, intentional omissions, misrepresentations, or the override of internal control.

- Obtain an understanding of internal control relevant to the audit in order to design audit procedures that are appropriate in the circumstances, but not for the purpose of expressing an opinion on the effectiveness of the Company's internal control.

- Evaluate the appropriateness of accounting policies used and the reasonableness of accounting estimates and related disclosures made by management.

- Conclude on the appropriateness of the Directors use of the going concern basis of accounting and, based on the audit evidence obtained, whether a material uncertainty exists related to events or conditions that may cast significant doubt on the Company's ability to continue as a going concern. If we conclude that a material uncertainty exists, we are required to draw attention in our auditor's report to the related disclosures in the financial statements or, if such disclosures are inadequate, to modify our opinion. Our conclusions are based on the audit evidence obtained up to the date of our auditor's report. However, future events or conditions may cause the Company to cease to continue as a going concern.

- Evaluate the overall presentation, structure and content of the financial statements, including the disclosures, and whether the financial statements represent the underlying transactions and events in a manner that achieves fair presentation.

We communicate with those charged with governance regarding, among other matters, the planned scope and timing of the audit findings including the significant deficiencies in internal control that we identify during the audit.

The Engagement Partner on the audit resulting in this independent auditor's report is Donald Charles Kaye.

PKF

Accountants and business advisers Registered Auditors Bijilo The Gambia

Tel +(220) 441 4420 / 441 4421 Fax +(220) 441 4423 PKF | Noble House | 33 Bijilo Layout Annex | Bijilo | The Gambia

The PKF International Association is an association of legally independent firms.



Statement of Comprehensive Income

for the year ended 31 December 2020 (in thousands of Gambian Dalasi)

in thousands of Gambian Dalasi)	Notes	2020	2019
	Notes	2020	2013
Income from Islamic finances	6	88,303	73,238
Returns to customers	7	(25,859)	(21,535
		(,)	(,000)
Net income from Islamic finances		62,444	51,703
		•=, · · ·	01,700
Fee and commission income	8	68,544	44,914
Fee and commission expense	9	(1,684)	(849)
	0	(1,001)	(010)
Net fee and commission income		66,860	44,065
Net trading income	10	16,211	7,057
Other operating income	11	55,411	39,163
Impairment on financial asset	19	(9,264)	(448)
		62,358	45,772
Operating income after impairment		191,662	141,540
Personnel Expenses	12	(38,388)	(33,482)
Depreciation and amortization	24,25	(26,112)	(29,963)
Depreciation of Right of Use Asset	26	(4,204)	(4,101)
General and administration expenses	13	(63,844)	(57,977)
Total operating expenses		(132,548)	(125,523)
Profit before tax		59,114	16,017
Income tax	14	(16,258)	(781)
Profit for the year		42,856	15,236
		42,030	10,200
Other comprehensive income, net of income tax		-	
Foreign currency translation diff. for foreign operations		-	-
Net gain/loss on hedges of net investments in foreign ops and		-	-
cash flow hedges			
Other comprehensive income for the year (net of tax)		-	-
Total comprehensive income for the year		42,856	15,236
Earnings per share for the profit attributable to the equity holders of			
the bank during the year (expressed in dalasi per share):			
Basic earnings per share	17	1.69	0.60
Diluted earnings per share	17	1.69	0.60
Profit attributable to Equity Holders:			
Controlling Equity holders of the bank		40,370	14,352
Non-Controlling Interest		2,486	884
-			
Profit for the period		42,856	15,236



Statement of Financial Position

As at 31st December 2020 (in thousands of Gambian Dalasi)

		Notes 2020	2019
		Notes 2020	2019
Assets			
Cash and cash equivalents	18	897,150	359,414
Investment in securities – Sukuk	20	309,884	438,027
Trading assets	23	2,193	2,734
Islamic financing and related assets	19	1,159,410	820,863
Other Receivables	22	109,805	
Investment in properties	21	284,701	274,658
Property, plant and equipment	24	107,463	111,566
Right of Use Asset	26	5,622	9,826
Intangible assets	25	20,075	27,488
Current Tax Asset	15	-	1,928
Other Assets	28	15,277	14,607
Total assets		<u>2,911,580</u>	<u>2,061,111</u>
Liabilities			
Deposits from customers	29	2,482,733	1,609,467
Current tax liabilities	15	11,110	
Deferred tax liabilities	16	2,746	3,514
Lease Liability	27	6,688	10,305
Other liabilities	30	70,920	136,610
Total liabilities		2,574,197	1,759,896
Equity			
Stated capital	31	241,209	241,209
Share premium		2,292	2,292
Income surplus (deficit)		(99,059)	(115,860)
Statutory reserve	31	51,942	41,228
Credit risk reserve	31	18,621	14,198
Revaluation reserve		122,919	118,148
Fair Value Reserve (FVOCI)		(541)	
Total equity attributable to equity holders Bank	of the	337,383	301,215
Total liabilities and equity		2,911,580	2,061,11

Bunner DirectorDirector Director How S The accompanying notes are an integral part of these financial statements



Statement of Changes in Equity

As at 31st December 2020 (in thousands of Gambian Dalasi)

	Share	Share	Credit risk	Statutory	Properties Revaluation	Fair value	Income	Total
	Capital	Premium	reserve	reserve	reserve	Reserve	surplus	equity
Balance at 1 January 2019	241,209	2,292	12,975	37,419	118,148		(106,259)	305,784
Profit for the year							15,236	15,236
Transfer to credit risk reserve			1,223				(1,223)	
Transfer to statutory reserve		ı	'	3,809			(3,809)	ı
Revaluation								
Dividend Paid 2018				ı			(19,805)	(19,805)
Balance at 31 December 2019	241,209	2,292	14,198	41,228	118,148		(115,860)	301,215
Profit for the year							42,856	42,856
Transfer to credit risk reserve			4,423				(4,423)	
Transfer to statutory reserve	•			10,714			(10,714)	•
Revaluation					4,771			4,771
Dividend Paid in 2019							(10,918)	(10,918)
Fair Value reserve (FVOCI)						(541)		(541)
Balance at 31 December 2020	241 200	0 000	18 621	51 947	122 010	(541)	(99 059)	338 383
Dalalice at 01 Decellinet 2020	201,172	2 ,22	10,01	11,014	144,010		(22,222)	200,000

The accompanying notes are an integral part of these financial statements.

28



Statement of cash flows

for the year ended 31 December 2020 (in thousands of Gambian Dalasi)

	Notes	2020	2019
Cash flows from operating activities			
Profit for the year before tax		59,114	16,017
Adjustment for			
Opening balance difference		-	(62,954)
Depreciation right of use	26	4,204	4,101
Depreciation and amortisation	24,25	26,112	29,963
		89,430	(12,873)
Changes in Islamic financing and related assets	19	(338,547)	(103,427
Change in other assets	28	(670)	7,538
Changes in other receivables		(109,805)	.,
Change in other liabilities	30	(65,690)	(76,966
Change in deposits from customers	29	873,266	337,780
Change in Lease Liability	27	(3,617)	14,761
Lease payment	27	-	(4,456)
Income tax paid		(3,988)	(15,135)
Changes in restricted funds		(71,054)	1,432
Net cash used from operating activities		369,325	148,654
Cash flows from investing activities			
Purchase of investment securities	20	128,143	123,602
Purchase of investment properties		(10,043)	,
Purchase of property and equipment	24	(8,001)	(37,000
Transfer from property and equipment	24	3,094	
Right of Use Asset			
	05	-	(13,927)
Purchase of intangible assets	25	(4,918)	(6,295)
Net cash used in investing activities		108,275	66,380
Cash flows from financing activities			
Dividends paid	31	(10,918)	(19,805)
Net cash from financing activities		(10,918)	(19,805)
Net (decrease)/increase in cash and cash equivale	nts	466,682	195,229
Cash and cash equivalents at 1 January		304,015	108,786
Effect of exchange rate fluctuations on cash held			
Cash and cash equivalents at 31 December (note 1	2)	770,697	304,015

The accompanying notes are an integral part of these financial statements.



Notes to the financial statements

(forming an integral part of the financial statements)

1. Reporting entity

Agib Bank Limited ("the Bank") was established on November 11, 1994 and obtained its banking license on September 12, 1996. The address of the registered office of the Bank is: Becca Plaza, Ecowas Avenue, Banjul, The Gambia. The major shareholder of the bank is Mr. Muhammed Jah, the Managing Director of Qcell, a telecommunication company incorporated in the Gambia. He acquired 76.45% of First City Monument Bank shareholding in May 2014 which was increased to 80.74% as a result of bonus shares in 2016. The Bank is primarily involved in corporate and retail banking.

The Bank's shareholders as a percentage of subscribed registered capital:

	2020	2019	2018
Mr. Muhammed Jah	80.74%	80.74%	80.74%
Islamic Development Bank	13.46%	13.46%	13.46%
Other minority shareholders	5.80%	5.80%	5.80%

The Bank performs its activities in The Gambia through its 7 branches and 3 Agencies.

Revenue was mainly generated from the provision of Islamic banking services in the Gambia. The Bank considers that its products and services arise from one segment of business - the provision of banking and related services.

During the year ended 31 December 2020, the Bank's executive and non-executive directors were as follows:

Period	
6 years	
6 years	
2 years	
3 years	
	6 years 6 years 2 years



2. Basis of preparation

2.1 Statement of compliance

These financial statements have been prepared in accordance with International Financial Reporting Standards ("IFRS") and current interpretations issued by the International Financial Reporting Interpretations Committee ("IFRIC") and with the relevant provisions of the Banking Act 2009 and The Companies Act 2013.

The financial statements were approved by the Board of Directors on $...S^{n}$ June....2021.

2.2 Basis of measurement

These financial statements are prepared under the historical cost basis.

2.3 Functional and presentation currency

The financial statements are presented in The Gambian dalasis (D), which represents the functional and presentation currency of the Bank, being the currency of the economic environment in which the Bank operates. The financial statements have been prepared under the assumption that the Bank will continue as a going concern.

2.4 Use of estimates and judgments

The presentation of financial statements in conformity with IFRS requires the preparation of estimates and assumptions that affect the reported amounts of assets and liabilities and disclosure of contingent assets and liabilities as of the date of the financial statements and their reported amounts of revenues and expenses during the reporting period. Actual results could differ from those estimates and future changes in the economic conditions, business strategies, regulatory requirements, accounting rules or/and other factors could subsequently result in a change in estimates that could have a material impact on the reported financial position and results of operations. The estimates and underlying assumptions are reviewed on an ongoing basis. Revisions to accounting estimates are recognised in the period in which the estimate is revised if the revision affects only that period or in the period of the revision and future periods if the revision affects both current and future periods

3 Adoption of New and Revised Standard

3.1 New and revised IFRS applied on the Financial Statement

Amendments to IFRS 16

The amendment exempts lessees from having to consider individual lease contracts to determine whether rent concessions occurring as a direct consequence of the covid-19 pandemic are lease modifications and allows lessees to account for such rent concessions as if they were not lease modifications. It applies to covid-19-related rent concessions that reduce lease payments due on or before 30 June 2021.

IFRS 16 specifies how lessees should account for changes in lease payments, including concessions. However, applying those requirements to a potentially large volume of covid-19-related rent concessions could be practically difficult, especially in the light of the many challenges stakeholders face during the pandemic. This optional exemption gives timely relief to lessees and enables them to continue providing information about their leases that is useful to investors. The amendment does not affect lessors.

The amendment is effective 1 June 2020 but, to ensure the relief is available when needed most, lessees can apply the amendment immediately in any financial statements—interim or annual—not yet authorised for issue.



3.2 New and revised standards in issue but not yet effective

As at 31 December 2020, the following standards and interpretations had been issued but were not mandatory for annual reporting periods ending on 31 December 2020.

- IFRS 17 Insurance Contracts ;
- IFRS 3 Amendment definition of Business Contracts;
- IAS 1 and IAS 8 definition of material;
- Conceptual framework.

IFRS 17 Insurance Contracts IFRS 17 was issued in May 2017 as replacement for IFRS 4 Insurance Contracts. It requires a current measurement model where estimates are re-measured in each reporting period. Contracts are measured using the building blocks of:

- discounted probability-weighted cash flows
- an explicit risk adjustment, and

• a contractual service margin (CSM) representing the unearned profit of the contract which is recognised as revenue over the coverage period.

The standard allows a choice between recognising changes in discount rates either in the statement of profit or loss or directly in other comprehensive income. The choice is likely to reflect how insurers account for their financial assets under IFRS 9. An optional, simplified premium allocation approach is permitted for the liability for the remaining coverage for short duration contracts, which are often written by non-life insurers. There is a modification of the general measurement model called the 'variable fee approach' for certain contracts written by life insurers where policyholders share in the returns from underlying items. When applying the variable fee approach, the entity's share of the fair value changes of the underlying items is included in the CSM. The results of insurers using this model are therefore likely to be less volatile than under the general model. The new rules will affect the financial statements and key performance indicators of all entities that issue insurance contracts or investment contracts with discretionary participation features. The standard is effective on 1st January 2021 but likely to be extended to 1 January 2022.

Definition of a Business – Amendments to IFRS 3

The amended definition of a business requires an acquisition to include an input and a substantive process that together significantly contribute to the ability to create outputs. The definition of the term 'outputs' is amended to focus on goods and services provided to customers, generating investment income and other income, and it excludes returns in the form of lower costs and other economic benefits. The amendments will likely result in more acquisitions being accounted for as asset acquisitions and is effective from 1 January 2020 and applicable to reporting periods commencing on or after the given date.

Definition of Material - Amendments to IAS 1 and IAS 8

The IASB has made amendments to IAS 1 Presentation of Financial Statements and IAS 8 Accounting Policies, Changes in Accounting Estimates and Errors which use a consistent definition of materiality throughout International Financial Reporting Standards and the Conceptual Framework for Financial Reporting, clarify when information is material and incorporate some of the guidance in IAS 1 about immaterial information. In particular, the amendments clarify:

• that the reference to obscuring information addresses situations in which the effect is similar to omitting or misstating that information, and that an entity assesses materiality in the context of the financial statements as a whole, and

• the meaning of 'primary users of general purpose financial statements' to whom those financial statements are directed, by defining them as 'existing and potential investors, lenders and other creditors' that must rely on general purpose financial statements for much of the financial information they need. It is effective from 1st January 2020.

Revised Conceptual Framework for Financial Reporting



The IASB has issued a revised Conceptual Framework which will be used in standard-setting decisions with immediate effect. Key changes include:

- increasing the prominence of stewardship in the objective of financial reporting reinstating prudence as a component of neutrality
- defining a reporting entity, which may be a legal entity, or a portion of an entity
- revising the definitions of an asset and a liability
- removing the probability threshold for recognition and adding guidance on derecognition
- adding guidance on different measurement basis, and
- stating that profit or loss is the primary performance indicator and that, in principle, income and expenses in
 other comprehensive income should be recycled where this enhances the relevance or faithful representation
 of the financial statements. No changes will be made to any of the current accounting standards. However,
 entities that rely on the Framework in determining their accounting policies for transactions, events or
 conditions that are not otherwise dealt with under the accounting standards will need to apply the revised
 Framework from 1 January 2020. These entities will need to consider whether their accounting policies are
 still appropriate under the revised Framework.

4 Significant Accounting Policies

The accounting policies set out below have been applied consistently to all periods presented in these financial statements

4.1 Foreign currency activities

Transactions in currencies other than Dalasi are recorded at the rates of exchange prevailing on the dates of the transactions. At each balance sheet date, monetary assets and liabilities that are denominated in foreign currencies are retranslated at the rates prevailing on the balance sheet date. Non-monetary assets and liabilities carried at fair value that are denominated in foreign currencies are translated at the rates prevailing at the date when the fair value was determined. Gains and losses arising on retranslation are included in net profit or loss for the period, except for exchange differences arising on non-monetary assets and liabilities where the changes in fair value are recognized directly in equity.

4.2 Revenue from investments

Revenue is generally recognised when future economic benefits of the underlying assets will flow to the Bank and it can be reliably measured. It is income derived from use of an entity's assets and hence the revenue is mostly dependent on the underlying agreement. Investment income and expense is accrued on a time basis, by reference to the principal outstanding and the effective interest rate applicable. The effective interest rate is the rate that exactly discounts the estimated future cash payments and receipts through the expected life of the financial asset or liability (or, where appropriate, a shorter period) to the carrying amount of the financial asset or liability.

The calculation of the effective interest rate includes all fees paid or received transaction costs, and discounts or premiums that are an integral part of the effective interest rate. Transaction costs are incremental costs that are directly attributable to the acquisition, issue or disposal of a financial asset or liability.

Investment income and expense presented in the income statement include:

Profit (markup) on financial assets and liabilities at amortised cost on an effective interest rate basis.



Profit (markup) on Held to maturity investments (Sukuk al Salam) on an effective interest basis.

Investment income and expense on all trading assets and liabilities are considered to be incidental to the bank's trading operations and are presented together with all other changes in the fair value of trading assets and liabilities in net trading income.

4.3 Fees and commission

Fees and commission income and expenses that are integral to the effective interest rate on a financial asset or liability are included in the measurement of the effective interest rate.

Fees and commissions that do not form part of the effective interest rate are recognised as expense and income in the income statement on an accrual basis.

Other fees and commission expense relates mainly to transaction and service fees, which are expensed as the services are received.

4.4 Net trading income

Net trading income comprises gains less losses related to trading assets and liabilities, and includes all realised and unrealised fair value changes, interest, dividends and foreign exchange differences.

4.5 Lease

The Bank has applied IFRS 16 using the cumulative catch-up approach. The details of accounting policies under both IAS 17 and IFRS 16 are presented separately below.

Policies applicable from 1 January 2019

The Bank as a lessee

The Bank assesses whether a contract is or contains a lease, at inception of the contract. The Bank recognises a right-of-use asset and a corresponding lease liability with respect to all lease arrangements in which it is the lesse, except for short-term leases (defined as leases with a lease term of 12 months or less) and leases of low value assets (such as tablets and personal computers, small items of office furniture and telephones). For these leases, the Bank recognises the lease payments as an operating expense on a straight-line basis over the term of the lease unless another systematic basis is more representative of the time pattern in which economic benefits from the leased assets are consumed.

The lease liability is initially measured at the present value of the lease payments that are not paid at the commencement date, discounted by using the rate implicit in the lease. If this rate cannot be readily determined, the lessee uses its incremental borrowing rate. Lease payments included in the measurement of the lease liability comprise:

- · Fixed lease payments (including in-substance fixed payments), less any lease incentives receivable
- Variable lease payments that depend on an index or rate, initially measured using the index or rate at the commencement date;
- The amount expected to be payable by the lessee under residual value guarantees;
- The exercise price of purchase options, if the lessee is reasonably certain to exercise the options; and
- Payments of penalties for terminating the lease, if the lease term reflects the exercise of an option to terminate the lease.

The lease liability is presented as a separate line in the consolidated statement of financial position.

The lease liability is subsequently measured by increasing the carrying amount to reflect interest on the lease liability (using the effective interest method) and by reducing the carrying amount to reflect the



lease payments made.

The Bank remeasures the lease liability (and makes a corresponding adjustment to the related right-ofuse asset) whenever:

- The lease term has changed or there is a significant event or change in circumstances resulting in a change in the assessment of exercise of a purchase option, in which case the lease liability is remeasured by discounting the revised lease payments using a revised discount rate.
- The lease payments change due to changes in an index or rate or a change in expected payment under a guaranteed residual value, in which cases the lease liability is remeasured by discounting the revised lease payments using an unchanged discount rate (unless the lease payments change is due to a change in a floating interest rate, in which case a revised discount rate is used).
- A lease contract is modified and the lease modification is not accounted for as a separate lease, in which case the lease liability is remeasured based on the lease term of the modified lease by discounting the revised lease payments using a revised discount rate at the effective date of the modification.

The Bank did not make any such adjustments during the periods presented.

The right-of-use assets comprise the initial measurement of the corresponding lease liability, lease payments made at or before the commencement day, less any lease incentives received and any initial direct costs. They are subsequently measured at cost less accumulated depreciation and impairment losses which if is located or restore the underlying asset to the condition required by the terms and conditions of the lease, a provision is recognised and measured under IAS 37. To the extent that the costs relate to a right-of use asset, the costs are included in the related right-of-use asset, unless those costs are incurred to produce inventories.

Right-of-use assets are depreciated over the shorter period of lease term and useful life of the underlying asset. If a lease transfers ownership of the underlying asset or the cost of the right-of-use asset reflects that the Bank expects to exercise a purchase option, the related right-of-use asset is depreciated over the useful life of the underlying asset. The depreciation starts at the commencement date of the lease

The right-of-use assets are presented as a separate line in the consolidated statement of financial position

The Bank applies IAS 36 to determine whether a right-of-use asset is impaired and accounts for any identified impairment loss as described in the 'Property, Plant and Equipment' policy.

Variable rents that do not depend on an index or rate are not included in the measurement of the lease liability and the right-of-use asset. The related payments are recognised as an expense in the period in which the event or condition that triggers those payments occurs and are included in 'Other expenses' in profit or loss

As a practical expedient, IFRS 16 permits a lessee not to separate non-lease components, and instead account for any lease and associated non-lease components as a single arrangement. The Bank has not used this practical expedient. For a contracts that contain a lease component and one or more additional lease or non-lease components, the Bank allocates the consideration in the contract to each lease component on the basis of the relative stand-alone price of the lease component and the aggregate stand-alone price of the non-lease components

Policies applicable prior to 1 January 2019

Leases are classified as finance leases whenever the terms of the lease transfer substantially all the risks and rewards of ownership to the lessee. All other leases are classified as operating leases.

The Bank as a lessee

Assets held under finance leases are recognised as assets of the Bank at their fair value or, if lower, at the present value of the minimum lease payments, each determined at the inception of the lease. The corresponding liability to the lessor is included in the statement of financial position as a finance lease obligation.



Lease payments are apportioned between finance expenses and reduction of the lease obligation so as to achieve a constant rate of interest on the remaining balance of the liability. Finance expenses are recognised immediately in profit or loss, unless they are directly attributable to qualifying assets, in which case they are capitalised in accordance with the Bank's general policy on borrowing costs (see below). Contingent rentals are recognised as expenses in the periods in which they are incurred.

Rentals payable under operating leases are charged to income on a straight-line basis over the term of the relevant lease except where another more systematic basis is more representative of the time pattern in which economic benefits from the lease asset are consumed. Contingent rentals arising under operating leases are recognised as an expense in the period in which they are incurred.

In the event that lease incentives are received to enter into operating leases, such incentives are recognised as a liability. The aggregate benefit of incentives is recognised as a reduction of rental expense on a straight-line basis over the lease term, except where another systematic basis is more representative of the time pattern in which economic benefits from the leased asset are consumed.

The Bank as a lessor

Amounts due from lessees under finance leases are recognised as receivables at the amount of the Bank's net investment in the leases. Finance lease income is allocated to accounting periods so as to reflect a constant periodic rate of return on the Bank's net investment outstanding in respect of the leases.

Rental income from operating leases is recognised on a straight-line basis over the term of the relevant lease. Initial direct costs incurred in negotiating and arranging an operating lease are added to the carrying amount of the leased asset and recognised on a straight-line basis over the lease term

4.6 Income tax expense

Income tax expense comprises current and deferred tax. Income tax expense is recognised in the income statement except to the extent that it relates to items recognised directly in equity, in which case it is recognised in equity.

Current tax is the expected tax payable on the taxable income for the year, using tax rates enacted or substantively enacted at the balance sheet date, and any adjustment to tax payable in respect of previous years.

Deferred tax is provided using the balance sheet method, providing for temporary differences between the carrying amounts of assets and liabilities for financial reporting purposes and the amounts used for taxation purposes. Deferred tax is measured at the tax rates that are expected to be applied to the temporary differences when they reverse, based on the laws that have been enacted or substantively enacted by the reporting date.

A deferred tax asset is recognised only to the extent that it is probable that future taxable profits will be available against which the asset can be utilised. Deferred tax assets are reviewed at each reporting date and are reduced to the extent that it is no longer probable that the related tax benefit will be realised.

4.7 **Deposits from customers**

Profit sharing accounts are based on the principle of Mudaraba whereby the Company and the customer share an agreed percentage of any profit earned on the customer's deposit. The customer's share of profit is paid in accordance with the terms and conditions of the account. The profit calculation is undertaken at the end of each calendar month.

Customer Murabaha deposits consist of an Islamic financing transaction involving the Company arranging the purchase of an asset on behalf of the customer and the purchase thereof from the same customer by the Company at cost plus an agreed profit (mark-up) with settlement on a deferred payment basis. Customer Murabaha deposit balances are included in the statement of financial position under deposits from customers and the accrued returns payable to the customer are classified under other liabilities. Returns payable on customer Murabaha deposits are recognised on an effective yield basis over the period of the contract.



4.8 Investment Properties

Investment properties are held to earn rentals, or for capital appreciation, or both. These properties are measured at fair value. Investment properties are re-measured at the end of two reporting periods. Fair value is disclosed. Gains and losses on disposal are recognised in profit or loss.

4.9 **Profit stabilisation reserve**

The profit stabilisation reserve is used to maintain returns payable to customers on Mudaraba based savings accounts. Returns payable on these profit sharing accounts are credited to customers in accordance with the terms and conditions of the account. Any surplus returns arising from the investment of funds are then credited to this reserve. In the case of inadequate returns generated by these funds, the Company will maintain the return to depositors by utilising this reserve.

4.10 Cash and cash equivalents

Cash and cash equivalents include notes and coins on hand, unrestricted balances held with central bank and highly liquid financial assets with original maturities of less than three months, which are subject to insignificant risk of changes in their fair value, and are used by the Bank in the management of its shortterm commitments.

4.11 Account receivables

Account receivables are non-derivative financial assets with fixed or determinable payments that are not quoted in an active market and that the Bank does not intend to sell immediately or in the near term.

4.12 Financial instruments

4.12.1 Initial Recognition

Financial assets and financial liabilities are recognised in the Bank's balance sheet when the Bank becomes a party to the contractual provisions of the instrument.

4.12.2 Initial Measurement

Financial assets and financial liabilities are initially measured at fair value. Transaction costs that are directly attributable to the acquisition or issue of financial assets and financial liabilities (other than financial assets and financial liabilities at FVTPL) are added to or deducted from the fair value of the financial assets or financial liabilities, as appropriate, on initial recognition.

Transaction costs directly attributable to the acquisition of financial assets or financial liabilities at FVTPL are recognised immediately in profit or loss. If the transaction price differs from fair value at initial recognition, the Bank will account for such difference as follows:

• if fair value is evidenced by a quoted price in an active market for an identical asset or liability or based on a valuation technique that uses only data from observable markets, then the difference is recognised in profit or loss on initial recognition (i.e. day 1 profit or loss);

• in all other cases, the fair value will be adjusted to bring it in line with the transaction price (i.e. day 1 profit or loss will be deferred by including it in the initial carrying amount of the asset or liability).



After initial recognition, the deferred gain or loss will be released to profit or loss on a rational basis, only to the extent that it arises from a change in a factor (including time) that market participants would take into account when pricing the asset or liability.

4.13 Financial assets

4.13.1 Classification of financial assets

All financial assets are recognised and derecognised on a trade date where the purchase or sale of a financial asset is under a contract whose terms require delivery of the financial asset within the timeframe established by the market concerned, and are initially measured at fair value, plus transaction costs, except for those financial assets classified as at FVTPL. Transaction costs directly attributable to the acquisition of financial assets classified as at FVTPL are recognised immediately in profit or loss.

All recognised financial assets that are within the scope of IFRS 9 are required to be subsequently measured at amortised cost or fair value on the basis of the entity's business model for managing the financial assets and the contractual cash flow characteristics of the financial assets.

Specifically:

• assets that are held within a business model whose objective is to collect the contractual cash flows, and that have contractual cash flows that are solely payments of principal and mark-up on the principal amount outstanding are subsequently measured at amortised cost;

assets that are held within a business model whose objective is both to collect the contractual cash flows and to sell the debt instruments, and that have contractual cash flows that are SPPI, are subsequently measured at FVTOCI;

all other assets (e.g. debt instruments managed on a fair value basis, or held for sale) and equity investments are subsequently measured at FVTPL.

4.13.2 Amortised cost and effective profit rate method

The effective rate method is the method of calculating the amortised cost of those financial instruments measured at amortised cost of allocating income over the relevant period. The effective profit rate is the rate that is used to calculate the present value of the estimated future cash receipts (including all fees and point paid or received that form an integral part of the effective profit rate, transaction cost and other premium and discounts) through the expected life of the financing and investing instruments, or, where appropriate, a shorter period, or to arrive at the net carrying amount on initial recognition.

Income is recognized in the statement of comprehensive on an effective profit rate basis for financing and investing instruments measured subsequently at amortised cost.

4.13.3 Financial Assets at amortised cost or at FVTOCI

The Bank assesses the classification and measurement of a financial asset based on the contractual cash flow characteristics of the asset and the Bank's business model for managing the asset.

For an asset to be classified and measured at amortised cost or at FVTOCI, its contractual terms should give rise to cash flows that are solely payments of principal and profit on the principal outstanding. For the purpose of SPPI test, principal is the fair value of the financial asset at initial recognition. That principal amount may change over the life of the financial asset (e.g. if there are repayments of principal).

Profit consists of consideration for the time value of money, for the credit risk associated with the principal amount outstanding during a particular period of time and for other basic lending risks and costs, as well as a profit margin. The SPPI assessment is made in the currency in which the financial asset is denominated.

4.13.4 Financial Assets at FVTPL

Financial assets at FVTPL are:

• assets with contractual cash flows that are not SPPI; or/and



• assets that are held in a business model other than held to collect contractual cash flows or held to collect and sell; or

• assets designated at FVTPL using the fair value option.

These assets are measured at fair value, with any gains/losses arising on remeasurement recognised in profit or loss."

4.13.5 Impairment of financial assets

Financial assets that are measured at amortised cost are assessed for impairment at each reporting date.

The Bank applies a three-stage approach to measure allowance for credit losses, using an expected credit loss approach as required under IFRS 9, for the following categories of financial instruments that are measured at amortised cost:

- Islamic financing and investing assets
- Off-balance sheet instruments issued;

Financial assets migrate through three stages based on the change in credit risk since initial recognition.

No impairment loss is recognised on equity investments.

Expected credit loss impairment model

The Expected Credit Loss (ECL) model contains a three stage approach which is based on the change in credit quality of financial assets since initial recognition. Expected credit losses reflect the present value of all cash shortfalls related to default events either (i) over the following twelve months or (ii) over the expected life of a financial instrument depending on credit deterioration from inception.

- Under Stage 1, where there has not been a significant increase in credit risk since initial recognition, an amount equal to 12 months ECL will be recorded. The 12 months ECL is calculated as the portion of life time ECL that represents the ECL that result from default events on a financial instrument that are possible within the 12 months after the reporting date. The Bank calculates the 12 months ECL allowance based on the expectation of a default occurring in the 12 months following the reporting date. These expected 12 month default probabilities are applied to a forecast EAD and multiplied by the expected LGD and discounted by an approximation to the original effective profit rate.
- Under Stage 2, where there has been a significant increase in credit risk since initial recognition but the financial instruments are not considered credit impaired, an amount equal to the default probability weighted lifetime ECL will be recorded. The PD and LGD are estimated over the lifetime of the instrument and the expected cash shortfalls are discounted by an approximation to the original effective profit rate.
- Under the Stage 3, where there is objective evidence of impairment at the reporting date these financial instruments will be classified as credit impaired and an amount equal to the lifetime ECL will be recorded for the financial assets, with the PD set at 100%.

The ECL model is forward looking and requires the use of reasonable and supportable forecasts of future economic conditions in the determination of significant increases in credit risk and measurement of ECL.

Measurement of ECL

The Bank calculates ECLs based on probability-weighted scenarios to measure the expected cash shortfalls, discounted at an approximation to the effective profit rate. A cash shortfall is the difference between the cash flows that are due to the Bank in accordance with the contract and the cash flows that the Bank expects to receive. IFRS 9 considers the calculation of ECL by multiplying the Probability of default (PD), Loss Given Default (LGD) and Exposure at Default (EAD). The Bank has developed methodologies and models taking into account the relative size, quality and complexity of the portfolios.



These parameters are generally derived from internally developed statistical models and other historical data and are adjusted to reflect forward-looking information.

Details of these statistical parameters/inputs are as follows:

- The probability of default (PD) is an estimate of the likelihood of default over a given time horizon;
- The exposure at default (EAD) is an estimate of the exposure at a future default date, taking into account expected changes in the exposure after the reporting date; and

The loss given default (LGD) is an estimate of the loss arising in the case where a default occurs at a given time. It is based on the difference between the contractual cash flows due and those that the lender would expect to receive, including from the realization of any collateral. It is usually expressed as a percentage of the EAD.

Macroeconomic factors, forward looking information and multiple scenarios

IFRS 9 requires an unbiased and probability weighted estimate of credit losses by evaluating a range of possible outcomes that incorporates forecasts of future economic conditions.

When estimating the ECLs, the Bank considers three scenarios (a base case, an upside and a downside). Each of these is associated with different PDs, EADs and LGDs. When relevant, the assessment of multiple scenarios also incorporates how defaulted financing are expected to be recovered, including the probability that the financing will cure and the value of collateral or the amount that might be received for selling the asset.

In its ECL models, the Bank relies on a broad range of forward looking information as economic inputs, such as:

- Inflation rate
- Lending rate
- Foreign Exchange rates
- GDP

Macroeconomic factors and forward-looking information are required to be incorporated into the measurement of ECL as well as the determination of whether there has been a significant increase in credit risk since origination. Measurement of ECLs at each reporting period should reflect reasonable and supportable information at the reporting date about past events, current conditions and forecasts of future economic conditions. The inputs and models used for calculating ECLs may not always capture all characteristics of the market at the date of the financial statements. To reflect this, qualitative adjustments or overlays are occasionally made as temporary adjustments when such differences are significantly material.

Assessment of significant increase in credit risk

The assessment of a significant increase in credit risk is done on a relative basis. To assess whether the credit risk on a financial asset has increased significantly since origination, the Bank compares the risk of default occurring over the expected life of the financial assets at the reporting date to the corresponding risk of default at origination, using key risk indicators that are used in the Bank's existing risk management processes. At each reporting date, the assessment of a change in credit risk will be individually assessed for those considered individually significant and at the segment level for both corporate and retail exposures.

The bank assets are moved from stage 1 to stage 2 if:

- the probability of default changes beyond the Bank's established threshold related to the initial recognition;
- an instrument is past due beyond 30 days; and



• an instrument's credit risk is considered higher based on qualitative criteria of the Bank.

The instruments moved to stage 2 from stage 1 remain in the stage until they perform for a sustained period as per Bank's policy.

Movement from stage 2 to stage 3 are based on whether the financial assets are credit impaired at the reporting date. The determination of the credit impairment remains unchanged in IFRS 9 consistent with IAS 39.

Experienced credit judgement

The Bank's ECL allowance methodology requires the use of experienced credit judgement to incorporate the estimated impact of factors not captured in the modelled ECL results, in all reporting periods. When measuring ECL, the Bank considers the maximum contractual period over which the Bank is exposed to credit risk. All contractual terms are considered when determining the expected life, including prepayment options and extension and rollover options.

Expected life

When measuring expected credit loss, the Bank considers the maximum contractual period over which the Bank is exposed to credit risk. All contractual terms are considered when determining the expected life, including prepayment, and extension and rollover options.

Definition of default

The Bank considers a financial asset to be in default when:

- it is established that due to financial or non-financial reasons the borrower is unlikely to pay its credit obligations to the Bank in full without recourse by the Bank to actions such as realising security (if any is held); or
- the borrower is past due 90 days or more on any material credit obligation to the Bank.

In assessing whether a borrower is in default, the Bank considers indicators that are:

- i qualitative e.g. material breaches of covenant;
- ii quantitative e.g. overdue status and non-payment on another obligation of the same customer /customer group to the banks; and
- iii based on data developed internally and obtained from external sources.

Inputs into the assessment of whether a financing exposure is in default and their significance may vary over time to reflect changes in circumstances.

4.13.6 Reclassifications

If the business model under which the Bank holds financial assets changes, the financial assets affected are reclassified. The classification and measurement requirements related to the new category apply prospectively from the first day of the first reporting period following the change in business model that results in reclassifying the Bank's financial assets.

During the current financial year and previous accounting period there was no change in the business model under which the Bank holds financial assets and therefore no reclassifications were made.

4.13.7 Modification and derecognition of financial assets

A modification of a financial asset occurs when the contractual terms governing the cash flows of a financial asset are renegotiated or otherwise modified between initial recognition and maturity of the financial asset. A modification affects the amount and/or timing of the contractual cash flows either immediately or at a future date.



In addition, the introduction or adjustment of existing covenants of an existing loan would constitute a modification even if these new or adjusted covenants do not yet affect the cashflows immediately but may affect the cash flows depending on whether the covenant is or is not met (e.g. A penalty will be charged when covenants are breached).

The Bank renegotiates loans to customers in financial difficulty to maximise collection and minimise the risk of default. A loan forbearance is granted in cases where although the borrower made all reasonable efforts to pay under the original contractual terms, there is a high risk of default or default has already happened and the borrower is expected to be able to meet the revised terms.

The revised terms in most of the cases include an extension of the maturity of the loan, changes to the timing of the cash flows of the loan (principal and mark up repayment), reduction in the amount of cash flows due (principal and mark-up forgiveness) and amendments to covenants.

When a financial asset is modified the Bank assesses whether this modification results in derecognition. In accordance with the Bank's policy a modification results in derecognition when it gives rise to substantially different terms. To determine if the modified terms are substantially different from the original contractual terms the Bank considers the following:

• Qualitative factors, such as contractual cash flows after modification are no longer SPPI, change in currency or change of counterparty, the extent of change in mark-up rates, maturity, covenants. If these do not clearly indicate a substantial modification, then;

• A quantitative assessment is performed to compare the present value of the remaining contractual cash flows under the original terms with the contractual cash flows under the revised terms, both amounts discounted at the original effective rate.

In the case where the financial asset is derecognised the loss allowance for ECL is re-measured at the date of derecognition to determine the net carrying amount of the asset at that date. The difference between this revised carrying amount and the fair value of the new financial asset with the new terms will lead to a gain or loss on derecognition.

The new financial asset will have a loss allowance measured based on 12-month ECL except in the rare occasions where the new loan is considered to be originated credit

impaired. This applies only in the case where the fair value of the new loan is recognised at a significant discount to its revised balance because there remains a high risk of default which has not been reduced by the modification.

The Bank monitors credit risk of modified financial assets by evaluating qualitative and quantitative information, such as if the borrower is in past due status under the new terms. When the contractual terms of a financial asset are modified and the modification does not result in derecognition, the Bank determines if the financial asset's credit risk has increased significantly since initial recognition by comparing:

• the remaining lifetime PD estimated based on data at initial recognition and the original contractual terms; with

• the remaining lifetime PD at the reporting date based on the modified terms.

For financial assets modified as part of the Bank's forbearance policy, where modification did not result in derecognition, the estimate of PD reflects the Bank's ability to collect the modified cash flows taking into account the Bank's previous experience of similar forbearance action, as well as various behavioural indicators, including the borrower's payment performance against the modified contractual terms.

If the credit risk remains significantly higher than what was expected at initial recognition the loss allowance will continue to be measured at an amount equal to lifetime ECL. The loss allowance on forborne loans will generally only be measured based on 12-month ECL when there is evidence of the borrower's improved repayment behaviour following modification leading to a reversal of the previous significant increase in credit risk.



Where a modification does not lead to derecognition the Bank calculates the modification gain/loss comparing the gross carrying amount before and after the modification (excluding the ECL allowance). Then the Bank measures ECL for the modified asset.

Where the expected cash flows arising from the modified financial asset are included in calculating the expected cash shortfalls from the original asset. The Bank derecognises a financial asset only when the contractual rights to the asset's cash flows expire (including expiry arising from a modification with substantially different terms), or when the financial asset and substantially all the risks and rewards of ownership of the asset are transferred to another entity.

If the Bank neither transfers nor retains substantially all the risks and rewards of ownership and continues to control the transferred asset, the Bank recognises its retained interest in the asset and an associated liability for amounts it may have to pay. If the Bank retains substantially all the risks and rewards of ownership of a transferred financial asset, the Bank continues to recognise the financial asset and also recognises a collateralised borrowing for the proceeds received.

On derecognition of a financial asset in its entirety, the difference between the asset's carrying amount and the sum of the consideration received and receivable and the cumulative gain/loss that had been recognised in OCI and accumulated in equity is recognised in profit or loss, with the exception of equity investment designated as measured at FVTOCI, where the cumulative gain/loss previously recognised in OCI is not subsequently reclassified to profit or loss.

On derecognition of a financial asset other than in its entirety (e.g. when the Bank retains an option to repurchase part of a transferred asset), the Bank allocates the previous carrying amount of the financial asset between the part it continues to recognise under continuing involvement, and the part it no longer recognises on the basis of the relative fair values of those parts on the date of the transfer. The difference between the carrying amount allocated to the part that is no longer recognised and the sum of the consideration received for the part no longer recognised and any cumulative gain/loss allocated to it that had been recognised in OCI is recognised in profit or loss. A cumulative gain/loss that had been recognised on the basis of the relative fair values of those parts. This does not apply for equity investments designated as measured at FVTOCI, as the cumulative gain/loss previously recognised in OCI is not subsequently reclassified to profit or loss.

4.13.8 Write-off

Loans and debt securities are written off when the Bank has no reasonable expectations of recovering the financial asset (either in its entirety or a portion of it). This is the case when the Bank determines that the borrower does not have assets or sources of income that could generate sufficient cash flows to repay the amounts subject to the write-off. A write-off constitutes a derecognition event. The Bank may apply enforcement activities to financial assets written off. Recoveries resulting from the Bank's enforcement activities will result in impairment gains."

4.13.9 Presentation of allowance for ECL in the statement of financial position

Loss allowances for ECL are presented in the statement of financial position as follows:

• for financial assets measured at amortised cost: as a deduction from the gross carrying amount of the assets;

• for debt instruments measured at FVTOCI: no loss allowance is recognised in the statement of financial position as the carrying amount is at fair value. However, the loss allowance is included as part of the revaluation amount in the investments revaluation reserve;

• for loan commitments and financial guarantee contracts: as a provision; and



• where a financial instrument includes both a drawn and an undrawn component, and the Bank cannot identify the ECL on the loan commitment component separately from those on the drawn component: The Bank presents a combined loss allowance for both components. The combined amount is presented as a deduction from the gross carrying amount of the drawn component.

Any excess of the loss allowance over the gross amount of the drawn component is presented as a provision.

4.14 Financial Liabilities and Equity

Liability and equity instruments that are issued are classified as either financial liabilities or as equity in accordance with the substance of the contractual arrangement. A financial liability is a contractual obligation to deliver cash or another financial asset or to exchange financial assets or financial liabilities with another entity under conditions that are potentially unfavourable to the Bank or a contract that will or may be settled in the Bank's own equity instruments and is a non-derivative contract for which the Bank is or may be obliged to deliver a variable number of its own equity instruments, or a derivative contract over own equity that will or may be settled other than by the exchange of a fixed amount of cash (or another financial asset) for a fixed number of the Bank's own equity instruments.

4.15 Equity instruments

An equity instrument is any contract that evidences a residual interest in the assets of an entity after deducting all of its liabilities. Equity instruments issued by the Bank are recognised at the proceeds received, net of direct issue costs.

Repurchase of the Bank's own equity instruments is recognised and deducted directly in equity. No gain/loss is recognised in profit or loss on the purchase, sale, issue or cancellation of the Bank's own equity instruments.

4.16 Liabilities

Financial liabilities are classified as either financial liabilities 'at FVTPL' or 'other financial liabilities'.

4.16.1 Financial liabilities at FVTPL

Financial liabilities are classified as at FVTPL when the financial liability is

- (i) held for trading, or
- (ii) it is designated as at FVTPL.

A financial liability is classified as held for trading if:

- it has been incurred principally for the purpose of repurchasing it in the near term; or
- on initial recognition it is part of a portfolio of identified financial instruments that the Bank manages together and has a recent actual pattern of short-term profit-taking; or
- it is a derivative that is not designated and effective as a hedging instrument. A financial liability other than a financial liability held for trading or contingent consideration that may be paid by an acquirer as part of a business combination may be designated as at FVTPL upon initial recognition if:
- such designation eliminates or significantly reduces a measurement or recognition inconsistency that would otherwise arise; or
- the financial liability forms part of a group of financial assets or financial liabilities or both, which is managed and its performance is evaluated on a fair value basis, in accordance with the Bank's documented risk management or investment strategy, and information about the Banking is provided internally on that basis; or
- it forms part of a contract containing one or more embedded derivatives, and IFRS 9 permits the entire hybrid (combined) contract to be designated as at FVTPL. Financial liabilities at FVTPL are stated at fair



value, with any gains/losses arising on remeasurement recognised in profit or loss to the extent that they are not part of a designated hedging relationship. The net gain/loss recognised in profit or loss incorporates any interest paid on the financial liability and is included in the 'net income from other financial instruments at FVTPL' line item in the profit or loss account. However, for non-derivative financial liabilities that are designated as at FVTPL, the amount of change in the fair value of the financial liability that is attributable to changes in the credit risk of that liability is recognised in OCI, unless the recognition of the effects of changes in the liability's credit risk in OCI would create or enlarge an accounting mismatch in profit or loss.

The remaining amount of change in the fair value of liability is recognised in profit or loss. Changes in fair value attributable to a financial liability's credit risk that are recognised in OCI are not subsequently reclassified to profit or loss; instead, they are transferred to retained earnings upon derecognition of the financial liability.

For issued loan commitments and financial guarantee contracts that are designated as at FVTPL all gains and losses are recognised in profit or loss.

In making the determination of whether recognising changes in the liability's credit risk in OCI will create or enlarge an accounting mismatch in profit or loss, the Bank assesses whether it expects that the effects of changes in the liability's credit risk will be offset in profit or loss by a change in the fair value of another financial instrument measured at FVTPL. This determination is made at initial recognition."

4.16.2 Other financial liabilities

Deposit (Profit sharing accounts) are based on the principle of Mudaraba whereby the Company and the customer share an agreed percentage of any profit earned on the customer's deposit. The customer's share of profit is paid in accordance with the terms and conditions of the account. The profit calculation is undertaken at the end of each calendar month.

Customer Murabaha deposits consist of an Islamic financing transaction involving the Company arranging the purchase of an asset on behalf of the customer and the purchase thereof from the same customer by the Company at cost plus an agreed profit (mark-up) with settlement on a deferred payment basis. Customer Murabaha deposit balances are included in the statement of financial position under deposits from customers and the accrued returns payable to the customer are classified under other liabilities. Returns payable on customer Murabaha deposits are recognised on an effective yield basis over the period of the contract.

4.16.3 Derecognition of financial liabilities

The Bank derecognises financial liabilities when, and only when, the Bank's obligations are discharged, cancelled or have expired. The difference between the carrying amount of the financial liability derecognised and the consideration paid and payable is recognised in profit or loss.

When the Bank exchanges with the existing lender one debt instrument into another one with substantially different terms, such exchange is accounted for as an extinguishment of the original financial liability and the recognition of a new financial liability.

Similarly, the Bank accounts for substantial modification of terms of an existing liability or part of it as an extinguishment of the original financial liability and the recognition of a new liability. It is assumed that the terms are substantially different if the discounted present value of the cash flows under the new terms, including any fees paid net of any fees received and discounted using the original effective rate is at least 10 per cent different from the discounted present value of the remaining cash flows of the original financial liability or current liabilities.

4.17 Key sources of estimation uncertainty

The following are key estimations that the directors have used in the process of applying the Bank's accounting policies and that have the most significant effect on the amounts recognised in financial statements:



• Establishing the number and relative weightings of forward-looking scenarios for each type of product/market and determining the forward looking information relevant to each scenario: When measuring ECL the Bank uses reasonable and supportable forward looking information, which is based on assumptions for the future movement of different economic drivers and how these drivers will affect each other.

• Probability of default: PD constitutes a key input in measuring ECL. PD is an estimate of the likelihood of default over a given time horizon, the calculation of which includes historical data, assumptions and expectations of future conditions.

• Loss Given Default: LGD is an estimate of the loss arising on default. It is based on the difference between the contractual cash flows due and those that the lender would expect to receive, taking into account cash flows from collateral and integral credit enhancements, including analysis of the sensitivity of the reported ECL to changes in LGD resulting from changes in economic drivers.

• Fair value measurement and valuation process: In estimating the fair value of a financial asset or a liability, the Bank uses market-observable data to the extent it is available. Where such Level 1 inputs are not available the Bank uses valuation models to determine the fair value of its financial instruments

4.18 Property, plant and equipment

(i) Recognition and measurement

Items of property and equipment are measured at cost less accumulated depreciation and impairment losses.

(ii) Depreciation

Depreciation is recognised in profit or loss on a straight-line basis over the estimated useful lives of each item of property, plant and equipment. Leased assets are depreciated over the shorter of the lease term and their useful lives. Land is not depreciated.

The estimated useful lives for the current and comparative periods are as follows:

- Buildings 10%
- Furniture and equipment 20%
- Motor Vehicle 25%

Depreciation methods, useful lives and residual values are reassessed at each reporting date.

4.19 Intangible assets

An Intangible asset is generally considered as an identifiable non-monetary asset without physical substance. It is distinguished from goodwill based on the identifiability concept. It is recognised when future economic benefits will flow to the Bank and it can be reliably measured. The useful life may be finite or indefinite depending on the nature and legal framework underpinning the transaction. Impairment assessment is made of all indefinite intangibles at each reporting date and the appropriate adjustments made.

(i) Software

Software acquired by the Bank is stated at cost less accumulated amortisation and accumulated impairment losses.

Subsequent expenditure on software assets is capitalised only when it increases the future economic benefits embodied in the specific asset to which it relates. All other expenditure is expensed as incurred.



Amortisation is recognised in profit or loss on a straight-line basis over the estimated useful life of the software, from the date that it is available for use. The estimated useful life of software is three to five years.

4.20 Personnel Expenses

(i) Defined contribution plans

The Bank operates a defined contribution plan for all employees. Under the plan, fixed contributions are paid into a separate entity and the Bank will have no legal or constructive obligation to pay further amounts. Obligations for contributions to defined contribution pension plans are recognised as an employee benefit expense in profit or loss in the periods during which services are rendered by employees. Prepaid contributions are recognised as an asset to the extent that a cash refund or a reduction in future payments is available.

(ii) Short-term benefits

Short-term employee benefit obligations are measured on an undiscounted basis and are expensed as the related service is provided.

A provision is recognised for the amount expected to be paid under short-term cash bonus or profit-sharing plans if the Bank has a present legal or constructive obligation to pay this amount as a result of past service provided by the employee and the obligation can be estimated reliably.

4.21 Share capital and reserves

The Bank classifies capital instruments as financial liabilities or equity instruments in accordance with the substance of the contractual terms of the instrument.

(i) Share issue costs

Incremental costs directly attributable to the issue of an equity instrument are deducted from the initial measurement of the equity instruments.

4.22 Earnings per share

The bank presents basic and diluted earnings per share (EPS) data for its ordinary shares. Basic EPS is calculated by dividing the profit or loss attributable to ordinary shareholders of the bank by the weighted average number of ordinary shares outstanding during the period. Diluted EPS is determined by adjusting the profit or loss attributable to ordinary shareholders and the weighted average number of ordinary shares outstanding for the effects of all dilutive potential ordinary shares.

4.23 Dividends

Dividends are recognised as a liability in the period in which they are declared.

4.24 Sukuk Al Salam

Securities purchased from the Central Bank of The Gambia under agreement to resell (reverse Repos), are disclosed as Sukuk al Salam as they are held to maturity after which they are repurchased and are not negotiable or discounted during the tenure.

4.25 Acceptances and letters of credit

Acceptances and Letters of credits are considered contingent liabilities and are disclosed unless the possibility of an outflow of resources involving economic benefits is remote.



5 Financial risk management

Introduction and overview

The Bank has exposure to the following risks arising from the use of financial instruments. Typical of such risks are as follows:

- credit risk
- liquidity risk
- market risk
- operational risk.

These are principal risks of the Bank. This note presents information about the Bank exposure to these risks, including the objectives, policies and processes for measuring and managing the risks as well as their impact on earnings and capital.

Risk management framework

This depends mainly on the Risk Management framework set out by the Central Bank. Bank specific framework based on the overall structure of the Bank ensures that the Board of Directors has overall responsibility for the establishment and oversight of the Bank's risk management framework. The Board has established the Asset and Liability (ALCO), Credit and Operational Risk committees, which are responsible for developing and monitoring risk management policies in their specified areas. All Board committees have both executive and non-executive members and report regularly to the Board of Directors on their activities.

The Bank's risk management policies are established to identify and analyse the risks faced by the Bank, to set appropriate risk limits and controls, and to monitor risks and adherence to limits. Risk management policies and systems are reviewed regularly to reflect changes in market conditions, products and services offered. The bank, through its training and management standards and procedures, aims to develop a disciplined and constructive control environment, in which all employees understand their roles and obligations.

The Bank's Audit Committee is responsible for monitoring compliance with the Bank's risk management policies and procedures, and for reviewing the adequacy of the risk management framework in relation to the risks faced by the Bank. The Bank's Audit Committee is assisted in these functions by Internal Audit. Internal Audit undertakes both regular and ad-hoc reviews of risk management controls and procedures, the results of which are reported to the Audit Committee.

(i) Credit risk

Credit risk is the risk that a customer or counterparty will default on its contractual obligations resulting in financial loss to the Bank. The Bank's main income generating activity is lending to customers and therefore credit risk is a principal risk. Credit risk mainly arises from loans and advances to customers and other banks (including related commitments to lend such as loan or credit card facilities), investments in debt securities and derivatives that are an asset position.

The Bank considers all elements of credit risk exposure such as counterparty default risk, geographical risk and sector risk for risk management purposes.

i. Credit risk management

The Bank's credit committee is responsible for managing the Bank's credit risk by:

• Ensuring that the Bank has appropriate credit risk practices, including an effective system of internal control, to consistently determine adequate allowances in accordance with the Bank's stated policies and procedures, IFRS and relevant supervisory guidance.



• Identifying, assessing and measuring credit risk across the Bank, from an individual instrument to a portfolio level.

• Creating credit policies to protect the Bank against the identified risks including the requirements to obtain collateral from borrowers, to perform robust ongoing credit assessment of borrowers and to continually monitor exposures against internal risk limits.

• Limiting concentrations of exposure by type of asset, counterparties, industry, credit rating, geographic location etc.

• Establishing a robust control framework regarding the authorisation structure for the approval and renewal of credit facilities.

• Developing and maintaining the Bank's risk grading to categorise exposures according to the degree of risk of default. Risk grades are subject to regular reviews.

• Developing and maintaining the Bank's processes for measuring ECL including monitoring of credit risk, incorporation of forward looking information and the method used to measure ECL.

• Ensuring that the Bank has policies and procedures in place to appropriately maintain and validate models used to assess and measure ECL.

• Establishing a sound credit risk accounting assessment and measurement process that provides it with a strong basis for common systems, tools and data to assess credit risk and to account for ECL. Providing advice, guidance and specialist skills to business units to promote best practice throughout the Bank in the management of credit risk.

The internal audit function performs regular audits making sure that the established controls and procedures are adequately designed and implemented.

ii. Significant increase in credit risk

The Bank monitors all financial assets that are subject to impairment requirements to assess whether there has been a significant increase in credit risk since initial recognition. If there has been a significant increase in credit risk the Bank will measure the loss allowance based on lifetime rather than 12-month ECL.

iii. Internal credit risk rating

In order to minimise credit risk, the Bank has tasked its credit management committee to develop and maintain the Bank's credit risk grading to categorise exposures according to their degree of risk of default. The Bank's credit risk grading framework comprises ten categories. The credit rating information is based on a range of data that is determined to be predictive of the risk of default and applying experienced credit judgement.

The nature of the exposure and type of borrower are taken into account in the analysis. Credit risk grades are defined using qualitative and quantitative factors that are indicative of risk of default.

The credit risk grades are designed and calibrated to reflect the risk of default as credit risk deteriorates. As the credit risk increases the difference in risk of default between grades changes. Each exposure is allocated to a credit risk grade at initial recognition, based on the available information about the counterparty.

All exposures are monitored and the credit risk grade is updated to reflect current information. The monitoring procedures followed are both general and tailored to the type of exposure.

The following data are typically used to monitor the Bank's exposures:

- Payment record, including payment ratios and ageing analysis;
- Extent of utilisation of granted limit;
- Forbearances (both requested and granted);
- · Changes in business, financial and economic conditions;



• Credit rating information supplied by external rating agencies;

• For retail exposures: internally generated data of customer behaviour, affordability metrics etc.; and

• For corporate exposures: information obtained by periodic review of customer files including audited financial statements review, market data such as prices of credit default swaps (CDS) or quoted bonds where available, changes in the financial sector the customer operates etc.

The Bank uses credit risk grades as a primary input into the determination of the term structure of the PD for exposures. The Bank collects performance and default information about its credit risk exposures analysed by jurisdiction or region and by type of product and borrower as well as by credit risk grading. The information used is both internal and external depending on the portfolio assessed.

The Bank analyses all data collected using statistical models and estimates the remaining lifetime PD of exposures and how these are expected to change over time. The factors taken into account in this process include macro-economic data such as GDP growth, unemployment, benchmark interest rates and house prices.

The Bank generates a 'base case' scenario of the future direction of relevant economic variables as well as a representative range of other possible forecast scenarios. The Bank then uses these forecasts, which are probability-weighted, to adjust its estimates of PDs.

The Bank uses different criteria to determine whether credit risk has increased significantly per portfolio of assets. The criteria used are both quantitative changes in PDs as well as qualitative. The table below summarises per type of asset the range above which an increase in lifetime PD is determined to be significant, as well as some indicative.

Loan commitments are assessed along with the category of loan the Bank is committed to provide, i.e. commitments to provide mortgages are assessed using similar criteria to mortgage loans, while commitments to provide a corporate loan are assessed using similar criteria to corporate loans.

Irrespective of the outcome of the above assessment, the Bank presumes that the credit risk on a financial asset has increased significantly since initial recognition when contractual payments are more than 30 days past due unless the Bank has reasonable and supportable information that demonstrates otherwise.

The Bank has monitoring procedures in place to make sure that the criteria used to identify significant increases in credit are effective, meaning that significant increase in credit risk is identified before the exposure is defaulted or when the asset becomes 30 days past due.

The Bank performs periodic back-testing of its ratings to consider whether the drivers of credit risk that led to default were accurately reflected in the rating in a timely manner.

Incorporation of forward-looking information

The Bank uses forward-looking information that is available without undue cost or effort in its assessment of significant increase of credit risk as well as in its measurement of ECL.

The Bank employs experts who use external and internal information to generate a 'base case' scenario of future forecast of relevant economic variables along with a representative range of other possible forecast scenarios.

The external information used includes economic data and forecasts published by governmental bodies and monetary authorities. The Bank applies probabilities to the forecast scenarios identified. The base case scenario is the single most-likely outcome and consists of information used by the Bank for strategic planning and budgeting.

The Bank has identified and documented key drivers of credit risk and credit losses for each portfolio of financial instruments and, using a statistical analysis of historical data, has estimated relationships between macroeconomic variables and credit risk and credit losses. The Bank has not made changes in the estimation techniques or significant assumptions made during the reporting period.



Predicted relationships between the key indicators and default and loss rates on various portfolios of financial assets have been developed based on analysing historical data over the past years.

Measurement of ECL

The key inputs used for measuring ECL are:

- probability of default (PD);
- loss given default (LGD); and
- exposure at default (EAD).

As explained above these figures are generally derived from internally developed statistical models and other historical data and they are adjusted to reflect probability-weighted forward-looking information. PD is an estimate of the likelihood of default over a given time horizon. It is estimated as at a point in time.

The calculation is based on statistical rating models, and assessed using rating tools tailored to the various categories of counterparties and exposures. These statistical models are based on market data (where available), as well as internal data comprising both quantitative and qualitative factors. PDs are estimated considering the contractual maturities of exposures and estimated prepayment rates.

The estimation is based on current conditions, adjusted to take into account estimates of future conditions that will impact PD. LGD is an estimate of the loss arising on default. It is based on the difference between the contractual cash flows due and those that the lender would expect to receive, taking into account cash flows from any collateral.

The LGD models for secured assets consider forecasts of future collateral valuation taking into account sale discounts, time to realisation of collateral, cross-collateralisation and seniority of claim, cost of realisation of collateral and cure rates (i.e. exit from non-performing status). LGD models for unsecured assets consider time of recovery, recovery rates and seniority of claims.

The calculation is on a discounted cash flow basis, where the cash flows are discounted by the original EIR of the loan. EAD is an estimate of the exposure at a future default date, taking into account expected changes in the exposure after the reporting date, including repayments of principal and interest, and expected drawdowns on committed facilities.

The Bank's modelling approach for EAD reflects expected changes in the balance outstanding over the lifetime of the loan exposure that are permitted by the current contractual terms, such as amortisation profiles, early repayment or overpayment, changes in utilisation of undrawn commitments and credit mitigation actions taken before default.

The Bank uses EAD models that reflect the characteristics of the portfolios. The Bank measures ECL considering the risk of default over the maximum contractual period (including extension options) over which the entity is exposed to credit risk and not a longer period, even if contact extension or renewal is common business practice. However, for financial instruments such as credit cards, revolving credit facilities and overdraft facilities that include both a loan and an undrawn commitment component, the Bank's contractual ability to demand repayment and cancel the undrawn commitment does not limit the Bank's exposure to credit losses to the contractual notice period.

For such financial instruments the Bank measures ECL over the period that it is exposed to credit risk and ECL would not be mitigated by credit risk management actions, even if that period extends beyond the maximum contractual period. These financial instruments do not have a fixed term or repayment structure and have a short contractual cancellation period.

However, the Bank does not enforce in the normal day-to-day management the contractual right to cancel these financial instruments. This is because these financial instruments are managed on a collective basis and are cancelled only when the Bank becomes aware of an increase in credit risk at the facility level. This longer period is estimated taking into account the credit risk management actions that the Bank expects to take to mitigate ECL, e.g. reduction in limits or cancellation of the loan commitment.



Credit quality

The Bank monitors credit risk per class of financial instrument. The table below outlines the classes identified, as well as the financial statement line item and the note that provides an analysis of the items included in the financial statement line for each

Class of financial instrument	Financial statement line		
Loans and advances to banks at amortised cost	Loans and advances to banks		
Other assets	Other assets		
Loan commitments and financial guarantee contracts	Provisions		

An analysis of the Bank's credit risk concentrations per class of financial asset is provided in the following tables. Unless specifically indicated, for financial assets, the amounts in the table represent gross carrying amounts. For loan commitments and financial guarantee contracts, the amounts in the table represent the amounts committed or guaranteed, respectively.

Loans and advances to customers at amortised cost		
Concentration by sector	Dec-20	Dec-19
	D'000	D'000
Agriculture	250,269	4,275
Fishing	-	-
Building and Construction	416,323	287,594
Financial Institution	23,142	25,732
Distributive Trade	268,737	294,775
Tourism	7,000	7,109
Other Commercial	<u>193,939</u>	<u>201,378</u>
	<u>1,159,410</u>	<u>820,863</u>

Off balance sheet Concentration by sector	Dec 20 D'000	Dec -19 D'000
Retail:		
Mortgages Unsecured lending Corporate:	-	-
Commercial	890,135	632,547
Real estate	-	-
Energy	-	-
Leisure and services	-	-
Other	-	-
Total	890,135	632,547



An analysis of the Bank's credit risk exposure per class of financial asset, internal rating and "stage" without taking into account the effects of any collateral or other credit enhancements is provided in the following tables. Unless specifically indicated, for financial assets, the amounts in the table represent gross carrying amounts. For loan commitments and financial guarantee contracts, the amounts in the table represent the amounts committed or guaranteed, respectively

				Year Ended Dec-20
	Stage 1	Stage 2	Stage 3	
Loans and advances to customers at amortised cost	12-month ECL	Lifetime ECL	Lifetime ECL	Total
	D'000	D'000	D'000	D'000
Grades 1-3: Low to fair risk	817,963	213,087	-	1,031,050
Grades 4-6 Monitoring	-	-	95,003	95,003
Grades 7-8: Substandard	-	-	00 704	00 704
Orada Or Daviktful			28,724	28,724
Grade 9: Doubtful	-	-	12,909	12,909
Grade 10: Impaired	=	-	20,314	20,314
Total gross carrying amount	817,963	213,087	156,950	1,188,000
Loss allowance	(13,718)	(8,723)	(6,149)	(28,590)
Total net carrying amount	804,245	204,364	150,801	1,159,410

	Stage 1	Stage 2	Stage 3	Dec-19
Loans and advances to customers at amortised cost	12-month ECL	Lifetime ECL	Lifetime ECL	Total
	D'000	D'000	D'000	D'000
Grades 1-3: Low to fair risk	499,859	199,891		699,750
Grades 4-6 Monitoring	-	-	96,800	96,800
Grades 7-8: Substandard	-	-	11,642	11,642
Grade 9: Doubtful	-	-	14,574	14,574
Grade 10: Impaired	=	-	16,699	16,699
Total gross carrying amount	499,859	199,891	139,715	839,465
Loss allowance	(3,460)	(5,256)	(9,886)	(18,602)
Total net carrying amount	496,399	194,635	129,829	820,863



				Year Ended Dec-20
Off Balance Sheet	Stage 1 12-month ECL D'000	Stage 2 Lifetime ECL D'000	Stage 3 Lifetime ECL D'000	Total D'000
Grades 1-3: Low to fair risk	890,135	-		
Grades 4-6 Monitoring	-	-		-
Grades 7-8: Substandard	-	-		-
Grade 9: Doubtful	-	-	· -	· –
Grade 10: Impaired	=	=	: =	: =
Total amount committed	890,135		<u> </u>	<u> </u>

	Stage 1 12-month ECL D'000	Stage 2 Lifetime ECL D'000	Stage 3 Lifetime ECL D'000	Year Ended Dec-19 Total D'000
Off Balance Sheet				
Grades 1-3: Low to fair risk	632,547	-	-	-
Grades 4-6 Monitoring	-	-	-	-
Grades 7-8: Substandard	-	-	-	-
Grade 9: Doubtful	-	-	-	-
Grade 10: Impaired	=	=	=	=
Total amount committed	632,547	<u> </u>	=	=

This table summarises the loss allowance as of the year end by class of exposure/asset.

	Dec-20	Dec-19
	D'000	D'000
Loans and advances to customers at amortised cost	1,159,410	820,863
Off balance sheet	<u>890,135</u>	<u>632,547</u>
	2,049,545	1,453,410

The tables below analyse the movement of the loss allowance during the year per class of assets.



	Stage 1 12-month ECL D'000	Stage 2 Lifetime ECL D'000	Stage 3 Lifetime ECL D'000	Total D'000
Loss allowance as at 31 December 2019	(3,460)	(5,256)	(9,886)	(18,602)
Restatement of the prior year	-	-	-	-
Loss allowance as at 1 January 2020	-	-	-	-
Changes in the loss allowance				
Transition adjustment	-	-	-	-
—Transfer to stage 1	-	-	-	-
—Transfer to stage 2	-	-	-	-
—Transfer to stage 3	-	-	-	-
—Increase/(decrease) due to change in credit risk	(10,258)	(2,743)	3,737	(9,264)
Decreases due to change in credit risk	-	-	-	-
Write-offs	-	-	-	-
Changes due to modifications that did	-	-	-	-
not result in derecognition	-	-	-	-
New financial assets originated or purchased	-	-	-	-
Financial assets that have been derecognised	-	-	-	-
Changes in models/risk parameters	-	-	-	-
Foreign exchange and other movements	-	(724)	-	724
Loss allowance as at 31 December 2020	(13,718)	(8,723)	(6,149)	(28,590)

Loss allowance – Off-balance sheet

Loss allowance – Off-balance sheet	12-month ECL D'000	Lifetime ECL D'000	Lifetime ECL D'000	Total D'000
Loss allowance as at 31 December 2019	(724)	-	-	(724)
Restatement of the prior year	-	-	-	-
Loss allowance as at 1 January 2020	-	-	-	-
Changes in the loss allowance				
—Transfer to stage 1	-	-	-	-
—Transfer to stage 2	-	-	-	-
—Transfer to stage 3	-	-	-	-
—Increases due to change in credit risk	(754)	-	-	(754)
Decreases due to change in credit risk	-	-	-	-
Write-offs	-	-	-	-
Changes due to modifications that did	-	-	-	-
not result in derecognition	-	-	-	-
New financial assets originated or purchased	-	-	-	-



Financial assets that have been derecognised	-	-	
Changes in models/risk parameters	-	-	
Foreign exchange and other movements			<u> </u>
Loss allowance as at 31 December 2020	<u>(1,478)</u>		<u> </u>

Off balance sheet	Stage 1 12-month ECL D'000	Stage 2 Lifetime ECL D'000	Stage 3 Lifetime ECL D'000	Total D'000
Total amount guaranteed as at 31 December 2019	632,547			632,547
Changes in amount guaranteed				
—Transfer to stage 1	-			-
—Transfer to stage 2	-			-
—Transfer to stage 3	-			-
—Changes due to modifications that did not result in derecognition	-			-
New financial assets originated or purchased	257,588			257,588
Financial assets that have been derecognised	-			-
Write off	-			-
Other changes				
Gross carrying amount as at 31 December 2020	890,135			890,135

Collateral held as security and other credit enhancements

The Bank holds collateral or other credit enhancements to mitigate credit risk associated with financial assets. The Bank did not hold any financial instrument for which no loss allowance is recognised because of collateral at 31st December, 2020.

The Bank holds collateral against account receivables from customers in the form of Title deeds/ property, other registered securities over assets, and guarantees. Estimates of fair value are based on the value of collateral assessed at the time of borrowing, and generally are not updated except when a loan is individually assessed as impaired. Collateral is not normally held for advances to banks, except when securities are held as part of reverse repurchase and securities borrowing activity.

An estimate of the fair value of collateral and other security enhancements held against financial assets is shown below. It must however be noted that collateral values of impaired loans are at cash flows of the forced sale values less estimated costs of sale as discounted to present values:



	Loans	and advan	ces	
	to custo	omers	to ba	nks
	2020	2019	2020	2019
Against individually impaired				
Property	90,970	186,537	-	-
Other	-	-	-	-
Against collectively impaired				
Property	228,821	170,000	-	-
Other	-	-	-	-
Against past due but not impaired				
Property	264,333	285,184	-	
Other	-	-	-	-
Against neither past due nor impaired				
Property	836,222	488,773	-	-
Other	-	-	-	-
Total	1,420,346	1,130,494	-	-

Personal lending

The Bank's personal lending portfolio consists of secured and unsecured loans.

Corporate lending

The Bank requests collateral and guarantees for corporate lending. The most relevant indicator of corporate customers' creditworthiness is an analysis of their financial performance and their liquidity, leverage, management effectiveness and growth ratios. For this reason, the valuation of collateral held against corporate lending is not routinely updated. The valuation of such collateral is updated if the loan is put on "watch-list" and is therefore monitored more closely.

For credit-impaired loans the Bank obtains appraisals of collateral to inform its credit risk management actions. As at 31 December 2020 the net carrying amount of loans and advances to corporate customers was D1.067billion, (2019: D766.74million).

Investment securities

The Bank holds investment securities measured at amortised cost with a carrying amount of D309,9million. The investment securities held by the Bank are sovereign bonds.

(ii) Liquidity risk

Liquidity risk is the risk that the Bank will encounter difficulty in meeting obligations from its financial liabilities as they fall due. The risk arises from mismatches in the cash flows.

Management of liquidity risk

The bank's approach to managing liquidity is to ensure, as far as possible, that it will always have sufficient liquidity to meet its liabilities when due, under both normal and stressed conditions, without incurring unacceptable losses or risking damage to the bank's reputation.

Treasury Department receives information from other business units regarding the liquidity profile of their financial assets and liabilities and details of other projected cash flows arising from projected future business. Treasury Department then maintains a portfolio of short-term liquid assets, largely made up of short-term liquid investment



securities (SUKUK), loans and advances to banks (inter-bank facilities), to ensure that sufficient liquidity is maintained within the bank as a whole.

All liquidity policies and procedures are subject to review and approval by ALCO. Daily reports cover the liquidity position of the bank. A summary report, including any exceptions and remedial action taken, is submitted regularly to ALCO.

Exposure to liquidity risk

The key measure used by the bank for managing liquidity risk is daily liquidity report. The Bank liquid ratio (which is the ratio of liquid assets to demand deposits from customers) at the reporting date shows excess liquidity position of the Bank.

At the reporting period excess liquidity was as follows:

	2020	2019	2018
At 31 December	124.00%	218.0%	204.8%
Average for the period	142.70%	181.9%	218.3%
Maximum for the period	201.9%	221.5%	275.5%
Minimum for the period	83.50%	142.4%	161.0%

Residual contractual maturities of financial liabilities (In millions of D)

		Gross					Mara	
		nominal	Less		3		More	
	Carrying	inflow /	than 1	1 - 3	months	1 - 5	than	
	amount	(outflow)	month	months	to 1 year	years	5 years	
31-Dec-20 Non-derivative liabilities		(1111)				,		
Deposits from banks	-	-	-	-	-	-	-	
Deposits from customers	2,482,733	2,482,733	972,714	9,094	1,500,925	-	-	
	2,482,733	2,482,733	972,714	9,094	1,500,925	-	-	_
31-Dec-19								
Non-derivative liabilities								
Deposits from banks			-	-	-	-	-	
Deposits from customers	1,609,467	1,609,467	365,494	10,343	1,233,630	-	-	
	1,609,467	1,609,467	365,494	10,343	1,233,630	-	-	



(iii) Market risk

Market risk is the risk of loss of income arising from unfavourable market movements, including foreign exchange rates and profit rates. The objective of market risk management is to manage and control exposures within acceptable parameters, whilst optimising returns. The Company is not exposed to any material foreign currency risk. Given the bank's current profile of financial instruments, the principal exposure is the risk of loss arising from fluctuations in the future cash flows or fair values of these financial instruments because of a change in achievable rates. This is managed principally through monitoring gaps between effective profit and rental rates and reviewing approved rates and bands at regular re-pricing meetings:

- Profit rates for Commodity Murabaha receivables are agreed with the counterparty bank at the time of each transaction and the profit (mark-up) and effective yield rate is consequently fixed (for Murabaha) for the duration of the contract. Risk exposure is managed by reviewing the maturity profiles of transactions entered into.
- Effective rates applied to new consumer finance transactions are agreed on a monthly basis by ALCO and the profit (mark-up) will then be fixed for each individual transaction for the agreed deferred payment term.
- Profit rates payable on Mudaraba customer deposit accounts are calculated at each month-end in line with the profit allocation model and the customer terms and conditions. Profit rates payable on Murabaha deposits are agreed with the customer at the time of each transaction and the profit (mark-up) and effective yield rate is consequently fixed (for Murabaha) and maintained (for Wakala) for the duration of the contract. Risk exposure is managed by reviewing the maturity profiles of transactions entered into.

Management of market risk

Overall authority for market risk is vested in ALCO. Risk Management Committee is responsible for the development of detailed risk management policies (subject to review and approval by the board) and for the day-to-day review of their implementation.

	Carrying	Less than	3 - 6	6-1	1 - 5	+5
	amount	3 months	months	months	years	years
31-Dec-20						
Cash and cash equivalents	897,150	897,150	-	-	-	-
Islamic finances customers	1,159,410	13,847	80,829	300,406	749,112	15,216
Investment securities	309,884	-		309,884	-	-
	2,366,444	910,997	80,829	610,290	749,112	15,216
Deposits from banks	-	-	-	-	-	-
Deposits from customers Effect of derivatives held for risk	2,482,733	972,714	9,094	1,500,925	-	-
management	-	-	-	-	-	-
	2,482,733	972,714	9,094	1,500,925	-	-
31-Dec-19						
Cash and cash equivalents	359,414	359,414	-	-	-	
Islamic finances customer	820,863	25,599	123,975	175,345	482,881	13,063
Investment securities	438,027	-	128,507	309,520	-	



	1,618,304	385,013	252,482	484,865	482,881	13,063
Deposits from banks		-	-	-	-	-
Deposits from customers Effect of derivatives held for risk management	1,609,467	365,494	10,343	1,233,630	-	-
папаустоп	1,609,467	365,494	10,343	1,233,630	-	-

(iv) Operational risks

Operational risk is the risk of direct or indirect loss arising from a wide variety of causes associated with the bank's processes, personnel, technology and infrastructure, and from external factors other than credit, market and liquidity risks such as those arising from legal and regulatory requirements and generally accepted standards of corporate behavior. Operational risks arise from all the bank's operations and are faced by all business units.

The Bank's objective is to manage operational risk to balance the avoidance of financial losses and damage to the bank's reputation with overall cost effectiveness and to avoid control procedures that restrict initiative and creativity.

The primary responsibility for the development and implementation of controls to address operational risk is assigned to senior management within each business unit. This responsibility is supported by the development of overall Bank standards for the management of operational risk in the following areas:

- requirements for appropriate segregation of duties, including the independent authorisation of transactions
- requirements for the reconciliation and monitoring of transactions
- compliance with regulatory and other legal requirements
- documentation of controls and procedures
- requirements for the periodic assessment of operational risks faced, and the adequacy of controls and procedures to address the risks identified
- requirements for the reporting of operational losses and proposed remedial action
- development of contingency plans
- training and professional development
- ethical and business standards
- risk mitigation, including insurance where this is effective.

Compliance with Bank standards is supported by a programme of periodic reviews undertaken by Internal Audit. The results of Internal Audit reviews are discussed with the management of the business unit to which they relate, with summaries submitted to the Audit Committee and senior management of the Bank.

(v) Sharia compliance risk

Sharia compliance risk is the risk of loss arising from products and services not complying with Sharia requirements or in accordance with Islamic principles. The Bank's purpose is to provide Sharia compliant banking to customers. The Sharia compliant nature of each product and Service offered is therefore critical to the success of the Bank.

The Sharia compliance of each product and service offered is achieved via the Sharia Supervisory Committee (SSC), which seeks to ensure that the Bank's operations are in compliance with Islamic law. The SSC is comprised of experts in the interpretation of Islamic law and its application to modern day Islamic financial institutions. The SSC meets on a regular basis to review all material contracts and agreements relating to the Bank's transactions, certifying every product and service offered.



The bank is currently holding 558,000 shares in Trust Bank (G) Limited valued at D2.193 million. These shares were given to the bank by the courts as part settlement of an overdue debt. Annual dividend received does not form part of the bank's annual revenue but is rather given out as charity as recommended by the Sharia Board. We are negotiating with potential buyers to sell it off. Dividend of D0.26 million was received in 2020.

(vi) Capital management

Regulatory capital

The Central Bank of The Gambia sets and monitors capital requirements for the Bank as a whole. The parent company and individual banking operations are directly supervised by their local regulators.

In implementing current capital requirements, The Central Bank of The Gambia requires the bank to maintain a prescribed ratio of total capital to total risk-weighted assets. The bank is also required to maintain a credible capital plan to ensure that capital level of the Bank is maintained in consonance with the Bank's risk appetite.

The Bank's regulatory capital is analysed into two tiers:

- Tier 1 capital, which includes ordinary share capital, share premium, perpetual bonds (which are classified as innovative Tier 1 securities), retained earnings, translation reserve and other regulatory adjustments relating to items that are included in equity but are treated differently for capital adequacy purposes.
- Tier 2 capital, which includes qualifying subordinated liabilities, and the element of the fair value reserve relating to unrealised gains on equity instruments classified as available-for-sale.

Various limits are applied to elements of the capital base; qualifying tier 2 capital cannot exceed tier 1 capital; and qualifying term subordinated loan capital may not exceed 50 percent of tier 1 capital. Other deductions from capital include the carrying amounts of investments in subsidiaries that are not included in the regulatory consolidation, investments in the capital of banks and certain other regulatory items.

Banking operations are categorised as either trading book or banking book, and risk-weighted assets are determined according to specified requirements that seek to reflect the varying levels of risk attached to assets and off-balance sheet exposures.

The bank's policy is to maintain a strong capital base to maintain investor, creditor and market confidence and to sustain future development of the business. The impact of the level of capital on shareholders' return is also recognised and the Bank recognises the need to maintain a balance between the higher returns that might be possible with greater gearing and the advantages and security afforded by a sound capital position.

The bank and its individually regulated operations have complied with all externally imposed capital requirements throughout the period.

There have been no material changes in the bank's management of capital during the period.

The Bank's regulatory capital position at 31 December was as follows:

%	``	2020	2019
Tier 1 capital			
Ordinary share capital	100	241,209	241,209
Share premium	100	2,292	2,292
Retained earnings	100	(99,059)	(115,860)
Statutory reserves	100	51,942	41,228



Total		196,384	168,869
Tier 2 capital			
Revaluation reserve	50	61,459	59,074
Fair value reserve for available-for-sale equity securities		(271)	-
Total		61,188	59,074
Total regulatory capital		257,572	227,943
Risk-weighted assets			
Balances due from other Banks	40	59,519	30,747
Real Estate Investment	100	284,701,	274,658
Financing	100	1,159,410	731,347
Fixed & Other Assets	100	150,630	168,149
Guarantees	100	890,135	632,547
Total risk-weighted assets		2,544,395	1,837,448
Risk weighted Captal Adequacy ratio		10.13%	12.41

Capital ratios

Total regulatory capital expressed as a percentage of total risk-weighted assets Total tier 1 capital expressed as a percentage of risk-weighted assets

Capital allocation

The allocation of capital between specific operations and activities is, to a large extent, driven by optimization of the return achieved on the capital allocated. The amount of capital allocated to each operation or activity is based primarily upon the regulatory capital, but in some cases the regulatory requirements do not reflect fully the varying degree of risk associated with different activities. In such cases the capital requirements may be flexed to reflect differing risk profiles, subject to the overall level of capital to support a particular operation or activity not falling below the minimum required for regulatory purposes. The process of allocating capital to specific operations and activities is undertaken independently of those responsible for the operation, by Bank Risk Credit, and is subject to review by the Bank Credit Committee or ALCO as appropriate.

Although maximisation of the return on risk-adjusted capital is the principal basis used in determining how capital is allocated within the Bank to particular operations or activities, it is not the sole basis used for decision making. Consideration also is made of synergies with other operations and activities, the availability of management and other resources, and the capability of the activity with the bank's longer term strategic objectives. The bank's policies in respect of capital management and allocation are reviewed regularly by the Board of Directors.

Use of estimates and judgements and Key sources of estimation uncertainty

While applying the accounting policies as stated in note 4, the management of the bank has made certain judgments. These judgments mainly have a significant effect on the carrying amounts of Islamic financing and investing assets, investment securities. The significant judgments made by the management in arriving at the carrying amounts of Islamic financing and investing assets, investment securities are summarised as follows:

I. Significant increase in credit risk

As explained in note 3.12.6, ECL are measured as an allowance equal to 12-month ECL for Stage 1 assets, or lifetime ECL for Stage 2 or Stage 3 assets. An asset moves to Stage 2 when its credit risk has increased significantly since initial recognition. IFRS 9 does not define what constitutes a significant increase in credit risk. In assessing whether the credit risk of an asset has significantly increased, the Bank takes into account qualitative and quantitative reasonable and supportable forward looking information.



II. Establishing groups of assets with similar credit risk characteristics

When ECLs are measured on a collective basis, the financial instruments are grouped on the basis of shared risk characteristics. The Bank monitors the appropriateness of the credit risk characteristics on an ongoing basis to assess whether they continue to be similar. This is required in order to ensure that should credit risk characteristics change there is appropriate re-segmentation of the assets. This may result in new portfolios being created or assets moving to an existing portfolio that better reflects the similar credit risk characteristics of that group of assets.

III. Models and assumptions used

The Bank uses various models and assumptions in measuring fair value of financial assets as well as in estimating ECL. Judgment is applied in identifying the most appropriate model for each type of asset, as well as for determining the assumptions used in these models, including assumptions that relate to key drivers of credit risk.

IV. Impairment losses on Islamic financing and investing assets

The impairment allowance for Islamic financing and investing assets is established through charges to the statement of comprehensive income in the form of an impairment allowance for doubtful Islamic financing and investing assets.

Individually assessed Islamic financing and investing assets

Impairment losses for individually assessed Islamic financing and investing assets are determined by an evaluation of exposure on a case-by-case basis. This procedure is applied to all classified corporate and personal Islamic financing assets which are individually significant accounts or are not subject to the portfolio-based-approach.

The following factors are considered by management when determining allowance for impairment on individual Islamic financing and investing assets which are significant:

- The amount expected to be realised on disposals of collaterals;
- The bank's ability to enforce its claim on the collaterals and associated cost of litigation; and
- The expected time frame to complete legal formalities and disposals of collaterals.

The bank policy requires regular review of the level of impairment allowances on individual facilities and regular valuation of the collateral and its enforceability.

Impaired Islamic financing and investing assets continue to be classified as impaired unless they are brought fully current and the collection of scheduled profit and principal is considered probable.

Critical accounting judgements in applying the bank's accounting policies

Critical accounting judgements made in applying the Bank's accounting policies include:

Financial asset and liability classification

The bank's accounting policies provide scope for assets and liabilities to be designated on inception into different accounting categories in certain circumstances:

• In classifying financial assets as held-to-maturity, the Bank has determined that it has both the positive intention and ability to hold the assets until their maturity date as required by accounting policy in note 4.

Details of the bank's classification of financial assets and liabilities are given in note 4.



5.1.1 Operating segments

Segment information is presented in respect of the Agib's business segments. The primary format, business segments, is based on the bank's management and internal reporting structure.

Business segments

The Bank comprises the following main business segments:

Investment Banking	Includes the bank's trading and corporate finance activities
Corporate Banking	Includes loans, deposits and other transactions and balances with corporate customers
Retail Banking	Includes loans, deposits and other transactions and balances with retail customers
Treasury	Undertakes the bank's funding and centralised risk management activities through borrowings, issues of debt securities and investing in liquid assets such as short-term placements and corporate and government ebt securities.



Operating segments (continued)

Business segments 2020

Investment	Corporate	Retail	Shared services	Total Treasury	Unallocated	Total
		Banking	Banking	Banking		
External revenue						
Net interest income		62,444				62,444
Net fee and commission income					66,860	66,860
Net trading income		•		16,211		16,211
Net income from other financial instruments carried at fair value	•	•				•
Other operating income					55,411	55,411
Intersegment revenue		ı				
Total segment revenue		62,444		16,211	122,271	200,926
Segment result						1
Income tax expense					16,258	16,258
Profit for the period					42,856	42,856
Segment assets					2,911,580	2,911,580
unallocated assets	•					
Total assets				·	2,911,580	2,911,580
Segment liabilities					2,911,580	2,911,580
Unallocated liabilities	•		•			'
Total liabilities	•	·			2,911,580	2,911,580
Impairment losses on financial assets						
Depreciation and amortisation					30,316	30,316
Restructuring costs						'
Capital expenditure						

Annual Report and IFRS Financial Statements for the year ended 31 December 2020



Operating segments (continued)

Business segments 2019

Investment	Corporate	Retail	Shared services	Total Treasury	Unallocated	Total
		Banking	Banking	Banking		
External revenue						
Net Investment income		51,703				51,703
Net fee and commission income					44,065	44,065
Net trading income				7,057		7,057
Other operating income					39,163	39,163
Intersegment revenue		·				I
Total segment revenue		51,703		7,057	83,228	141,988
Segment result						
Income tax expense					781	781
Profit for the period		ı		I	15,236	15,236
Segment assets		ı			2,061,111	2,061,111
Unallocated assets	ı	ı		ı		
Total assets	1	ı	ı		2,061,111	2,061,111
Segment liabilities					2,061,111	2,061,111
Unallocated liabilities						'
Total liabilities	ı	ı	·		2,061,111	2,061,111
Impaiment losses on financial assets	1	ı				1
Depreciation and amortisation		ı	ı	ı	34,064	34,064
Restructuring costs	ı	ı			ı	ı
Capital expenditure	•		•			•

5.1.2 Financial assets and liabilities

Accounting classifications and fair values. The table below sets out the bank's classification of each class of financial assets and liabilities, and their fair values (excluding accrued profit).

Ltd t Partner
ank
Jib B

	Designated	Held-to-	Loans and	Available-	Other amortised	Total carrying	
31-Dec-20	at fair value	maturity	receivables	for-sale	Cost	Amount	Fair value
Cash and cash equivalents	897,150	ı	'	'		897,150	897,150
Sukuk al Islam		309,884,	'	'		309,884	309,884
Derivative assets held for risk management				'		ı	
Loans and advances to customers		I	1,159,410	1		1,159,410	1,159,410
Trading assets	2,193	I		'		2,193	2,193
	899,343	309,884	1,159,410			2,368,637	2,368,637
Trading liabilities		ı	'	'		•	·
Derivative liabilities held for risk management		ı	'	'		'	ı
Deposits from banks		I	1	I	ı		I
Deposits from customers		ı	2,482,733	'		2,482,733	2,482,733
Debt securities issued Subordinated liabilities							
	1		2,482,733	•		2,482,733	2,482,733
31-Dec-19							
Cash and cash equivalents	359,414	I	ı	ı	ı	359,414	359,414
Sukuk al Islam		438,027,	I	I	I	438,027	438,027
Derivative assets held for risk management	I	I	I	I	I	I	I
		I	820,863	1	·	820,863	820,863
Trading assets	2,734	I	T	T	1	2,734	2,734
	362,148	438,027	820,863	ı	ı	1,621,038	1,621,038
Trading liabilities	ı	I	I	I	I	I	I
Derivative liabilities held for risk management	ı	I	I	I	I	I	I
Deposits from banks	I	I	I	I	I	I	I
Deposits from customers	ı	I	1,609,467	I	I	1,609,467	1,609,467
Subordinated liabilities		I	ı	ı		ı	I
	ı	ı	1,609,467	ı	ı	1,609,467	1,609,467



Regulatory requirements

The Bank is subject to the regulatory requirements of the Central Bank of the Gambia CBG, which include limits and other restrictions pertaining to minimum capital adequacy requirements, provisioning to cover credit risk, liquidity, interest rate, and foreign currency position.

6 Income from Islamic finance	2020	2019
Arrangement fees	-	-
Income from murabaha sales	68,984	45,022
Income from Sukuk	19,034	27,715
Income from Istisnaa	-	128
Income from Ijara	4	92
Income from overdrafts	281	281
Income from Musharaka	-	-
Profit distribution	-	-
Total income from investments	88,303	73,238

7 Return to customers	2020	2019
Deposits from banks		-
Deposits from customers	25,859	21,535
Debt securities issued	-	-
Other	-	-
Total return to customers	25,859	21,535
Net investment income	62,444	51,703

8 Fee and commission income	2020	2019
Service charge on current Accounts	21,781	19,606
Cheque book commission	984	1,065
Statement Commission	176	483
Commission on Sukuk Al Salaam	6	50
Letter of guarantee Commission	19,413	7,905
ATM Card Revenue	257	202
Western Union	397	408
Income from Ria Express	717	477
Income from Wari	303	884
Income from Small World	183	128
LC commissions	-	357
Swift Charges	297	291
Sundry fees & Commissions	657	887



Shipment Exchange Commission	-	563
Arrangement fees	9,902	7,841
Monitoring Expenses	11,056	2,159
Commission on Agib Fast	-	136
Charges on withdrawal	1,621	849
RTGS Charges	183	199
Other fees and commissions	611	424
Total fee and commission income	68,544	44,914

9 Fees and commission expenses	2020	2019
Swift Charges	1,684	849
Total fee and commission expense	1,684	849
Net fees and commission expenses	66,860	44,065

	2020	2019
Commission on forex dealings	16,211	7,057
Bank profit Share (Investor)	-	-
Fair value adjustments from investment properties	-	-
Total net trading income	16,211	7,057

11 Other operating income	2020	2019
Rental Income	1,383	749
Income from Basse Guest House	813	3,062
Income from commodity sales	25,073	34,283
Gain on disposal of Investment Property	4,315	427
Recoveries	585	542
Gain on Revaluation of investment Properties	23,242	-
Management Fees	-	100
Total operating Income	55,411	39,163

12 Personnel Expenses	2020	2019
Full time employees salary	25,672	23,832
Social Security Costs	2,466	2,235
Transportation Allowance	3,054	2,806



Leave Allowance	1,104	1,063
Other staff costs	4,776	2,556
Branch Allowance	428	420
Directors fees & Other emoluments	708	390
Sharia Advisors fees	180	180
Total employee benefit	38,388	33,482

13 Administration and general expenses	2020	2019
	1,318	1,107
Medical Expenses	274	200
Operating lease expense	4,582	4,056
Utility Expenses	1,204	4,050
Generator Expenses Repair & Maintenance	1,204	1,070
Computer Costs	4,006	3,465
	4,000	5,405
Security Expenses	1,871	1,965
Vehicle Maintenance Expenses	965	908
Transport Expenses	169	256
Fuel/Lub Motor	2,764	2,409
Advertising Expenses	766	1,326
Public Relations	348	126
Printing & Stationery	4,756	1,724
Telephone & fax	1,578	1,265
Foreign Travel	1,682	414
Insurance Premiums	862	590
Auditors fees	764	805
Legal fees	358	43
Other Professional fees	796	754
Sundry Expenses	1,907	2,357
Gamswitch Expenses	1,490	1,998
Software Implementation	7,290	5,412
Oracle Service fee	2,602	2,000
ATM Expenses	2,820	1,153
Training & Dev. Expenses	1,008	2,228
Fringe Tax Benefit Expense	2,208	-
Cheque Book Charges	2,078	998
Western Union Expenses	44	60
Cleaning & Toiletries	1,683	958
Central Bank Penalty Charges	1,004	440
Trade License	2,791	2,109
Subscriptions	138	110
RTGS Expenses	1,716	4,672
Monitoring Expenses	111	63
Consultancy Fees	-	-
Bank Charges	453	221
Sport Expenses	265	178
Cash Movement	201	216
Legal & Admin Fees	337	674
Finance Cost – IDB Facility	1,835	7,233



Lease – Finance Cost	1,326	1,233
Total administration expenses	63,844	57,977

14 Income tax expense	2020	2019
Current tax expense	(17,026)	(5,358)
Deferred tax expense	768	718
Over provision of tax for 2018 Total	- (16,258)	3,859 (781)

15 Income tax asset/(liability)	2020	2019
Brought forward	1,928	(11,708)
Adjustment	-	3,859
Charge for the year	(17,026)	(5,358)
Tax paid	3,988	15,135
Current tax (Liability)/Asset	(11,110)	1,928

16 Deferred tax expense	2020	2019
Brought forward Movement for the year	3,514 (768)	4,232 (718)
Deferred tax liability	2,746	3,514

17 Earnings per share

Basic earnings per share

The calculation of basic earnings per share at 31 December 2020 was based on the profit attributable to ordinary shareholders of D42,856million (2019: D15.236 million) and a weighted average number of ordinary shares outstanding of 25,390,495 (2019: 25,390,495), calculated as follows:

Profit attributable to ordinary shareholders		
	2020	2019
Net profit for the period attributable to equity holders of the Bank	42,856	15,236
Weighted average number of ordinary shares		
	2020	2019



Issued ordinary shares at 1 January	25,390,495	25,390,495
Effect of share options exercise	-	-
Weighted average number of ordinary shares at 31 December	25,390,495	25,390,495

Diluted earnings per share

The calculation of diluted earnings per share at 31 December 2020 was based on the profit attributable to ordinary shareholders of D42,856million (2019: D15.236million) and a weighted average number of ordinary shares outstanding after adjustment for the effects of all dilutive potential ordinary shares of 25,390,495 (2019: 25,390,495), calculated as follows:

Profit attributable to ordinary shareholders (diluted)		
	2020	2019
Profit for the period attributable to		
ordinary shareholders	42,856	15.236
Weighted average number of ordinary shares (diluted)		
Weighted average number of ordinary shares (basic)	-	
Effect of share options on issue	-	-
Weighted average number of ordinary		
shares (diluted) at 31 December	25,390,495	25,390,495

18 Cash and cash equivalents

	2020	2019
Cash and cash equivalents		
Cash and foreign monies	230,016	134,312
Operating account with the Central Bank	667,134	179,497
3 Months Sukuk Al Salaam	-	45,605
Total cash and cash equivalents	897,150	359,414
Central Bank restricted funds	126,453	55,399
Cash and Cash as per statement of cashflow	770,697	304,015

19 Islamic financing and related assets

	2020	2019
Islamic financing and related assets		
Murabaha receivables-	940,379	557,494
Ijara Financing	1,062	1,062
Istisnaa Receivables	221	235
Overdraft	79,217	97,446
Mudaraba Financing	88,607	84,625



Musharaka Financing	1,098	1,264	
Short Term Financing	112,529	138,447	
Benevolent loan	5,455	2,478	
Deferred income	(40,568)	(43,586)	
Impairment allowance	(28,590)	(18,602)	
Islamic financing and related assets net of impairment allowance	1,159,410	820,863	

Islamic financing and related assets at a	mortized cost					
	Gross	Impairment	Carrying	Gross	Impairment	Carrying
	Amount	Allowance	Amount	Amount	Allowance	Amount
			2020			2019
Retail customers:						
Murabaha Receivables	1,228,568	(28,590)	1,199,978	883,051	(18,602)	864,449
	-	-	-	-	-	-
Deferred income	(40,568)	-	(40,568)	(43,586)	-	(43,586)
	1,188,000	(28,590)	1,159,410	839,465	(18,602)	820,863
Individual allowances for impairment		(2,907)			(898)	
Corporate allowances for impairment		(24,205)			(17,704)	
Balance at 31 December		())				
Total allowances for impairment		(27,112)			(18,602)	

Islamic financing and related assets customers (continued)

Allowances for impairment – movement	2020	2020	2019	2019
Balance at brought forward		19,326		18,878
Impairment charge on loans Impairment charge on Off balance Sheet	8,510		(276)	
	754		<u>724</u>	
Net movement during the year		9,264		448
Total allowances for impairment		28,590		19,326



20 Held-to-maturity investment securities

	2020	2019
Sukuk Al Salam	309,884	438,027
	309,884	438,027

21 Investments in properties

Reconciliation of carrying Amount		
	2020	2019
Balance as at 1 st January	274,658	274,658
Acquisitions/(Sales)	(6,122)	-
Reclassification to receivables	(7,077)	-
Change in fair value	23,242	-
	284,701	274,658

The Bank holds some investment property as a consequence of the ongoing rationalization of its retail branch network. Other properties have been acquired through enforcement of security over loans and advances. Investment properties are held to earn rentals, or for capital appreciation, or both in line with IAS 40. These properties are measured at fair value. The fair value of the investment property was determined by external, independent valuers, having appropriate recognized professional qualifications and experience in the location and category of the property being valued. The independent valuers provide the fair value of the investment property portfolio every two years. The investment properties were due for revaluation this year and a gain of D23.2 million was realized. The valuation was done by Investment Services International.

One property was sold with an agreement to repay in two instalments and the first instalment was received during the course of the year and the second instalment was to be received in 2021 and the outstanding balance of D7.077 million was transferred to other assets.

Total direct operating expenses of D1.462 million was incurred during the year on investment properties that generated rental income.

22 Other Receivables

The amount of D109.8 million was the amount of cash used to purchase groundnut at the different Seccos during the groundnut trade in December. A Murabaha Agriculture facility of D250 million was given to GGC for the groundnut trade season. There was a tripartite agreement between GGC, Agib Bank and Qmoney where Agib Bank and Qmoney will be at the different Seccos to purchase groundnut on behalf of GGC and at that point, an amount of D200 million was transferred from GGC current account to Qmoney current account. The bank provided cash payments whilst Qmoney was paying Farmers through the Qmoney platform. We could not debit Qmoney account with us to clear the cash that were already used as at the end of year 31st December 2020 because of issues with the Qmoney new platform which was needed to reconcile the outstanding balance.



23 Trading Assets

These are equity investment held in Trust Bank totaling 558,000 and dividend of D142,200 was received in 2020. The equity investments are measured at FVOCI using the dividend stream model. The bank intends to dispose of the shares.

24 Property, plant and equipment

	Work in progress	Motor vehicle	Leasehold	Fixtures &	Total
			Improvements	fittings	
Cost					
Balance at 1 January 2020	5,375	13,412	133,911	43,203	195,90
Additions	-	1,500	325	6,176	8,00
Transfer	(3,094)	-	-	-	(3,094
Revaluation Gain			4,771		4,77
Disposal		-	-		
Fully depreciated		-		-	
Balance at 31 December 2020	2,281	14,912	139,007	49,379	205,57
Depreciation					
Balance at 1 January 2020	-	(9,233)	(46,421)	(28,681)	(84,335
Depreciation charge for the year	-	(2,247)	(5,880)	(5,654)	(13,781
Disposal		-	-	-	
Fully depreciated		-	-	-	
Balance at 31 December 2020	-	(11,480)	(52,301)	(34,335)	(98,116
Net book value					
At 31 December 2020	2,281	3,432	86,706	15,044	107,46
Cost					
Balance at 1 January 2019	1,055	10,525	114,595	32,726	158,90
Additions	4,320	2,887	19,316	10,477	37,00
Transfer	-	-	-	-	
Disposal		-	-		
Fully depreciated		-		-	
Balance at 31 December 2019	5,375	13,412	133,911	43,203	195,90
Depreciation					
Balance at 1 January 2019	-	(7,092)	(39,509)	(23,963)	(70,564
Depreciation charge for the year	-	(2,141)	(6,912)	(4,718)	(13,771
Disposal		-	-	-	
Fully depreciated		-	-	-	
Balance at 31 December 2019	-	(9,233)	(46,421)	(28,681)	(84,335
Net book value					



At 31 December 2019	5,375	4,179	87,490	14,522	111,566

25 Intangible assets

	Purchased Software
Cost	
Balance at 1 January 2020	97,147
Additions	4,918
Balance at 31 December 2020	102,065
Depreciation	
Balance at 1 January 2020	(69,659)
Depreciation charge for the year	(12,331)
Balance at 31 December 2020	(81,990)
Net book value	
At 31 December 2020	20,075
Cost	
Balance at 1 January 2019	90,852
Additions	6,295
Balance at 31 December 2019	97,147
Depreciation	
Balance at 1 January 2019	(53,467)
Depreciation charge for the year	(16,192)
Balance at 31 December 2019	(69,659)
Net book value	
At 31 December 2019	27,488

26. Right of Use Asset

	Right of Use Asset	
Cost		
Balance at 1 January 2020	13,927	
Additions/Adjustment		
Balance at 31 December 2020	13,927	
Depreciation		
Balance at 1 January 2020	(4,101)	
Depreciation charge for the year	(4,204)	
Balance at 31 December 2020	(8,305)	
Net book value		
At 31 December 2020	5,622	
Cost		
Balance at 1 January 2019	11,441	



Additions	2,486
Balance at 31 December 2019	13,927
Depreciation	
Balance at 1 January 2019	-
Depreciation charge for the year	(4,101)
Balance at 31 December 2019	(4,101)
Net book value	
At 31 December 2019	9,826

This has arisen due to the adoption of IFRS 16 as detailed in the note 2.1

27. Lease obligation

Balance at 1 January 2020	10,305
Additions	-
Charges	1,326
Less payments for the year	(4,943)
Closing Net book value	
At 31 December 2020	6,688
Balance at 1 January 2019	11,797
Additions	1,730
Charges	1,234
Less Charges for the year	(4,456)
Closing Net book value	
At 31 December 2019	10,305

The bank has lease contracts for our Head Office, Kairaba Branch and Brikama Branch which qualified for IFRS16. The leases have lease terms between 2 years to 5 years. The Bank's obligations correspond to the lessor's title to the leased assets and the bank is restricted from assigning and subleasing the leased assets.

28. Other Assets

	2020	2019
Inventory (office supplies and stationery)	1,734	3,175
Inventory (Cheques)	893	2,376
Other cheques for collection	-	(131)
Prepayment Rent	2,467	-
Prepaid Insurance	171	195
Gambia Bankers Association 10 years	915	1,095
Cash in Transit	63	36
Prepaid Others	-	706
Pre-Operating Expenses	-	871
RIA Express/Western Union, Wari,	303	426
Small World	560	571
LumoXchange	-	1,339



Money Gram,	639	675
Qodoo Float	455	2,457
Sundry Debtors	-	479
IDB Facility Admin and Legal	-	337
Sale of Property	7,077	-
Total other assets	15,277	14,607

29 Deposits from customers

	2020	2019
Current and demand accounts	972,714	365,494
Savings account	1,254,694	1,002,168
Bankers acceptances	-	-
Investment Accounts:		
3 Months	9,094	10,949
6 Months	6,306	3,635
12 Months	239,925	227,221
Total deposits from customers	2,482,733	1,609,467

30 Other liabilities

	2020	2019
Other liabilities		
Accrued Other Expenses	3,016	
Provision for Bonus payment	2,381	-
Accrued Software Cost	5,250	-
Deferred Fixed Mudaraba	12,537	13,337
Dividend Payable	6,884	8,384
Other Payables	3,616	44
Payable Remittance	23,152	10,776
Payable Social Security	335	340
Accrued Medical	652	-
Cleaning Expense	341	-
Path Annual Maintenance	2,440	-
RIA Express	1,712	
Western Union	2,504	
Small World Money Transfer	708	
Moneygram	484	
Accrued Rent	955	



Payable Income Tax	484	494
Fringe Benefit Payable	1,188	
VAT Payable	781	
Accrued Finance Cost iro IDB Facility	-	1,035
Liability for Litigation against the bank	1,500	1,500
IDB Credit Line	-	100,700
	70,920	136,610

31 Ordinary share capital

Share capital

	Redeemable Ordinary shares preference shares			
	2020	2019	2020	2019
On issue at 1 January	241,209	241,209	-	-
Deposit for shares	-	-	-	-
On issue at 31 December	241,209	241.209	-	-

At 31 December 2020 the authorised share capital comprised 25,390,495 ordinary shares (2018:25,390,495). All issued shares are fully paid. The value per share is D9.50

The holders of ordinary shares are entitled to receive dividends as declared from time to time and are entitled to one vote per share at meetings of the Bank. All shares rank equally with regard to the Bank's residual assets, except that perpetual bondholders and preference shareholders participate only to the extent of the face value of the shares plus any accrued coupon / dividends.

Statutory reserve

Statutory reserve represents the cumulative amount set aside from annual net profit after tax as required by the Banking Act, 2009.

Credit risk reserve

Credit risk reserve represents the amount required to meet the Central Bank of The Gambia guidelines for allowances on impairment. This is not distributable and represents the excess of loan provisions computed in accordance with the Central Bank of The Gambia prudential guidelines over the impairment of loans and advances arrived at in accordance with IFRS 9.

Reconciliation between IAS9 and prudential guidelines		
	2020	2019
Provisions	33,013	18,103
Impairment – IFRS	28,590	19,326
Transfer to CRR	4,423	(1,223)

Dividends paid and proposed



The Directors are proposing for the payment of D0.50 per share as dividend for the year ended 31 December 2020.

For the year ended 31 December 2019, the shareholders approved and paid a cash dividend of D0.43 per share (D10.918million) at the Annual General Meeting held on 08th September 2020.

32 Off balance sheet contingencies and commitments

In the ordinary course of business, the bank conducts business involving guarantees, acceptances and performance bonds. These facilities are offset by corresponding obligations of third parties. At the year end, the contingencies were as follows:

2020	2019
-	-
890,135	632,547
-	-
890,135	632,547
	- 890,135 -

Nature of contingent liabilities

Letters of credit commit the Bank to make payment to third parties, on production of documents, which are subsequently reimbursed by customers.

33 Related parties

Transactions with key management personnel

Key management personnel and their immediate relatives have transacted with the bank during the period as follows:

	2020	2019
	Closing balance	Closing balance
Murabaha	4,319	4,520
Qard Hasan	-	-
Other Loans (non mgt staff)		-
	4,319	4,520

Profits charged on balances outstanding are a quarter of the rates that would be charged in an arm's length transaction. The mortgages and secured loans granted are secured over property of the respective borrowers.

No impairment losses have been recorded against balances outstanding during the period with key management personnel, and no specific allowance has been made for impairment losses on balances with key management personnel and their immediate relatives at the period end.

Key management personnel compensation for the period comprised:



	2020	2019
Short-term employee benefits	9,177	7,679
Long-service leave	-	-
Post-employment benefits	-	-
Share-based payments	-	-
	9,177	7,679
	2020	2019
Islamic Financing to employees		
Balance at 31 December	19,598	10,269

Profit earned on staff loans during the year amounted to GMD2.548 million (2019 D1.923 million)

(b) Islamic Financing to directors and their associates

The bank has entered into transactions with its directors and their associates as follows:

	2020	2019
	00 004 470	440,000,070
Agib/Quantum Partnership	68,281,176	110,906,378
Qell Company Limited	41,042,023	45,370,203
Quantumnet	6,927,562	16,848,070
Qmoney	109,805	
Net amount at 31 December	116,360,566	173,124,651

Included in Islamic financing and other receivables is **D116,360,566** (2019 – D173,124,651) advanced to companies where relationship exists by virtue of shareholding and/or representation in the respective companies' board of directors. The advances are at arm's length in the ordinary course of business and are adequately secured.

All the transactions with the related parties with the exception of key management personnel (as reference above) are priced on arm's length basis and have been entered into in the normal course of business.

34. Going Concern

The Directors confirmed that it is appropriate to adopt the going concern basis in preparing the Financial Statements.

35. Subsequent events

The Bank has no events after the financial position date which would materially impact on its financial position or results.

36. Litigation against the bank

The Al-Ihsan fraud case took place in 2016, where one of their employees made unauthorized cash withdrawals amounting to D1.5million. In a bid to recover the stolen cash, Al-Ihsan Charitable Foundation for Education and Development has taken legal action against the Bank and the case is yet to be settled at the courts. Even though the probability of paying the claimed amount is very low, the Bank made a full provision of the D1.5million since 2018.



37. Compliance to Banking Regulatory Requirement

The bank largely complied with all regulatory requirement but was charged a total penalty of D1.004 million in 2020. D0.100 million for not meeting the deadline for the Straight through process (STP) for RTGS and ACP/ACH, D0.042million for NOP violation and D0.863 million for violation of provision requirement.



Value Added Statement

Value Added Statements for the year ended 31 December 2020

	2020	2019
	D'000	D'000
Income from Islamic Finances and other operating income	226,785	163,524
Return to Customers	(25,859)	(21,536
Direct cost of Services	(63,844)	(57,977
Impairments	(9,264)	(448
Value Added	127,818	83,563
Distributed as follows:		
To Employees:-		
Executive Directors	2,110	2,219
Directors (without executives)	708	
Other employees	35,570	31,263
To Government:		
Income tax	16,258	78
To expansion and growth		
Depreciation & Amortisation	30,316	34,064
Profit /(Loss) for the year	42,856	15,236
	127,818	83,563



List of top 20 shareholders

Shareholder	No. Of shares	% Holding
Muhammad Jah	20,500,958	80.74
Islamic Development Bank	3,418,227	13.46
Seedy Ahmed Al-Amami	289,193	1.14
AGIB Staff Association	233,422	0.92
Gambia National Insurance Company	220,142	0.87
IQRAA Charitable Society	116,780	0.46
Ajarato Jal Yassin Janneh	83,744	0.33
Alhagie Jawara	69,257	0.27
Social Security & Housing Finance Corporation	65,689	0.26
Mamour Malick Jagne	61,138	0.24
Estate of Alhagie Marie S. Tambadou	41,700	0.16
SSHFC Staff Association	29,822	0.12
Ardy Sage	28,571	0.11
Bendavia Travel Agency	26,405	0.10
Alhaji Musa Njie & Sons	25,849	0.10
Sunshine Insurance Company	30,642	0.12
Hatib Semega Janneh	20,488	0.08
Muhammed Sillah	22,546	0.09
Mrs. Ramou Joof	17,517	0.07
Roger Bakurin	17,517	0.07
	25,319,607	99.71









Becca Plaza 5/6 Liberation Avenue Banjul P.O.Box 1415 The Gambia

Phone: 220 4222222 / 4223773 / 4222953 Fax: 220 4222211 / 4223770 Web: http://www.agib.gm